**REPUBLIC OF KENYA** 



**OFFICE OF THE AUDITOR-GENERAL** 

Enhancing Accountability

# REPORT

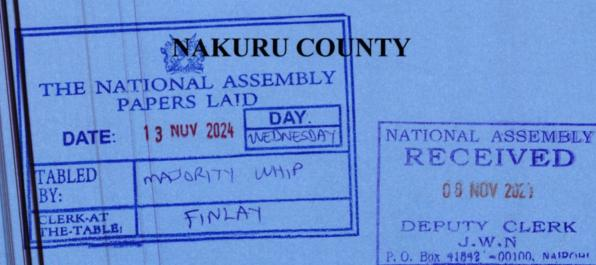
OF

## **THE AUDITOR-GENERAL**

ON

# **NAKURU GIRLS' HIGH SCHOOL**

FOR THE YEAR ENDED 30 JUNE, 2022







## NAKURU GIRLS' HIGH SCHOOL PUBLIC SECONDARY SCHOOL

## ANNUAL REPORT AND FINANCIAL STATEMENTS

FOR THE FINANCIAL YEAR ENDED 30<sup>th</sup> June 2022

repared in accordance with the Cash Basis of Accounting Method under the International Public Sector Accounting Standards (IPSAS)



## **Fable of Contents**

## Page

1.	Acronyms and Glossary of Termsii
2.	Key School Information and Managementiii
3.	Summary Report of Performance of the Schoolvi
4	Statement of School Management Responsibilityxiv
5.	Report of the Independent Auditors (To be attached)xv
6.	Statement of Receipts and Payments for the Year Ended 30 <sup>th</sup> June 2022
7.	Statement of Assets and Liabilities as at 30 <sup>th</sup> June 2022
8.	Statement of Cash Flows for the Year Ended 30 <sup>th</sup> June 2022
9.	Statement of Budgeted versus Actual Amounts for the Year Ended 30 <sup>th</sup> June 2022
10	. Significant Accounting Policies
11	. Notes to the Financial Statements
12	Progress on Follow Up of Auditor Recommendations
13	. Annexes

· · · ·

## 1. Acronyms and Glossary of Terms

BOM	Board of Management
CEB	County Education Board
IPSAS	International Public Sector Accounting Standards
KCSE	Kenya Certificate of Secondary Education
PFM	Public Finance Management
PSASB	Public Sector Accounting Standards Board
FDSE	Free Day Secondary Education

## Key School Information and Management

## (a) Background information

The school is domiciled in Kenya and its operations are governed under the Basic Education Act, 2013. It is located in Nakuru County, Nakuru Sub-County.

The school certificate was renewed in July (07)/2021 under registration number 32S30000254 and is urrently categorized as a National public school established, owned and operated by the Government.

The school is a boarding school and had 1195 and 1334 students' as at 30<sup>th</sup> April 2022 and 30<sup>th</sup> June 2022 respectively. It has 5, 6 and 7 streams in form 4, form 3/2 and form 1 respectively.

## Stalf Establishment

The school has 56 teaching staff of which 3 teaching staff are employed by the School Board of Management and 47 non-teaching staff of which 11 staff are outsourced from a security firm.

## (b) School Board of Management - Board Members

The School Board of Management established under Section 55 of the Basic Education Act, 2013; is composed of the following members:

				Date of
S/nc		Name of Board Member	Designation	appointment
1		Prof Symon Mahungu	B.O.M Chairman/Sponsor	19/07/2019
2		Mrs Rose Rono	B.O.M Secretary - Principal	19/07/2019
3		Mr Paul Koech	B.O.M Member - Co-opted	19/07/2019
4	Π	Dr. Peterson Mwangi Njiru	B.O.M Member – Rep Parents/Local community	19/07/2019
5		Mr Moses Kabiru Mugwe	B.O.M Member – Rep Parents/Local community	19/07/2019
6		Mr Charles Ndirangu Maina	B.O.M Member – Rep Parents/Local community	19/07/2019
7		Pastor Joseph Rono	B.O.M Member – Rep Parents/Local community	19/07/2019
8		Mrs Gladys J. Kattam	B.O.M Member – Rep Parents/Local community	19/07/2019
9		Mr Reardon Amayoti Mutire	B.O.M Member – Rep persons with special needs	19/07/2019
10		Mr Harrison Indimuli	B.O.M Member - Rep Parents/Local community	19/07/2019
11		Dr. Esther Ng'ethe	B.O.M Member – Rep CEB	19/07/2019
12		Just. Dorah Chepkwony	B.O.M Member – Rep Sponsor	19/07/2019
13		Eng. Phineas M. Marete	B.O.M Member – Rep Sponsor	19/07/2019
14		Mr Julius Yiega	B.O.M Member – Rep Special Interest group	19/07/2019
15		Mrs Nancy Muthee	B.O.M Member - Co-opted	19/07/2019
16		Prof. R Sammy Rumbe	B.O.M Member - Co-opted	19/07/2019
17		Mis Pauline Thuo	B.O.M Member - Rep Teachers	19/07/2019

### The functions of the School Board of Management are to:

- Promote the best interests of the school and ensure its development.
- Promote quality education for all pupils in accordance with the standards set under the Basic Education Act, 2013.
- Ensure and assure the provision of proper and adequate facilities for the school.
- Manage the school's affairs in accordance with the rules and regulations governing occupational safety and health.
- Advise the County Education Board on the staffing needs of the school.
- Determine cases of students' discipline and make reports to the CEB.
- Prepare comprehensive termly report on all areas of its mandate and submit the report to CEB.
- Administer and manage the resources of the school.
- Receive, collect and account for any funds accruing to the institution in accordance with Article 226 (1) (a) of the Constitution of Kenya, Section 81 of the Public Finance Management Act, 2012 and the Fourth Schedule paragraph 21 and 23 of the Basic Education Act, 2013.

Ref	Name of Committee	Names of Members	Designation	Number of meetings
				attended during
				the year
1	Executive Committee	Prof Symon Mahungu	Chairman	
		Mrs Rose Rono	Secretary	
		Mr Paul Koech	Member	10
		Pastor Joseph Rono	Member	
		Dr. Esther Ng'ethe	Member	
2	Development	Eng. Phineas M. Marete	Chairman	
	Committee	Mrs Rose Rono	Secretary	
		Prof Symon Mahungu	Member	7
		Mr Paul Koech	Member	
		Mr Moses Kabiru Mugwe	Member	
3	Academic Committee	Mr. Julius Yeiga	Chairman	
		Mrs Rose Rono	Secretary	
		Prof Symon Mahungu	Member	
		Mr Charles Maina	Member	
		Pastor Joseph Rono	Member	2
		Dr. Esther Ng'ethe	Member	
		Mrs Pauline Thuo	Member	
4	Discipline and	Dr. Esther Ng'ethe	Chairman	
	welfare Committee	Mrs Rose Rono	Secretary	
		Prof Symon Mahungu	Member	
		Mr Paul Koech	Member	9
		Mr Charles Maina	Member	
		Just. Dorah Chepkwony	Member	

### (c) Committees of the Board

## (d) School Operation Management

For the financial year ended 30<sup>th</sup> June 2022 the school day-to-day management was under the following persons:

Ref:	Designation	Name	TSC Number
1	Principal	Rose Jepleting Rono	TSC No. 309617
2	Deputy Principal-Administration	Regina Kirigo Muhiu	TSC No. 347419
3	Deputy Principal-Academics	Lillian Njoki Nyandoro	TSC No. 267023
4	Finance Officer	Anthony Njoroge Kamau	ID No. 24172248

## (e) Schools contacts

Post Office Box:	1352-20100; Nakuru
Mobile Number:	0716 283 822
E-mail:	nakurugirlsh@yahoo.com, nakurugirlsh@gmail.com
Website:	www.nakurugirls.sc.ke

## ) School Bankers

The school operates 7 bank accounts and 1 Paybill number as follows:

Ν	hn	ne of Bank	Account Number	Branch	Postal Address
		KCB	1131692578	Nakuru	18-20100, Nakuru
2.		КСВ	1101669888	Nakuru	18-20100, Nakuru
3.		КСВ	1198915803	Nakuru	18-20100, Nakuru
4		Equity Bank	0130269268233	Nakuru	12568-20100 Nakuru
5		Standard Chartered	0102828828400	Nakuru	30001-00100 Nairobi
6		Co-Operative Bank	01139025846200	Nakuru	2982-20100, Nakuru
7		Equity Bank	0310296820551	Nakuru	3178-20100, Nakuru
8		MPESA Pay Bill No.:		Business Nun	ıber: 522123,
				Account Num	ber: 20144K

Attached to bank account

1131692578

## (g) Independent Auditors

Auditor General Anniversary Towers, University Way P.D. Box 30084 GPO 00100 Nairobi, Kenya

## 3. Summary Report of Performance of the School

The following is a summary report of the performance of the school against the set performance evaluation criteria:

## a) Financial performance:


Below is an overview of the financial performance for the year ended 30<sup>th</sup> June 2022 as reported in the detailed financial statements together with the commentary and comparative analysis against budget and prior year for the key items in the financial statements.

## Summary of Financial Results

# <u>Summary of Surplus/Deficit as per the accounts for the year and a comparison of the last three</u> years

Sno	Description	2021/2022	2021/2021	2020/2020	2019/2019
		12 Months	6 Months	12 Months	12 Months
		Kshs	Kshs	Kshs	Kshs
1	School Fund Account	(321,975.40)	(3,957,260.97)	305,332.25	263,451.50
2	Operations Account	(79,126.20)	(847,706.60)	3,895,418.00	268,696.00
3	Tuition Account	(3,090,757.60)	(324,306.50)	22,141.00	(173,790.10)
4	Infrastructure Account	(169,229.00)	13,992.00	(3,368,737.00)	6,281,760.00
5	Farm Account	-	134,314.00	-	-
	TOTAL	(3,661,088.20)	(4,980,968.07)	854,154.25	6,640,117.40
	Increase/Decrease	1,319,879.87	(5,835,122.32)	(5,785,963.15)	6,289,406.70

## Trend over for the year and a comparison of the last three years



The deficit for the year 2021/2022 decreased by Kshs 1,319,879.87 from a deficit of Kshs 4,980,968.07 to Kshs 3,661,088.20

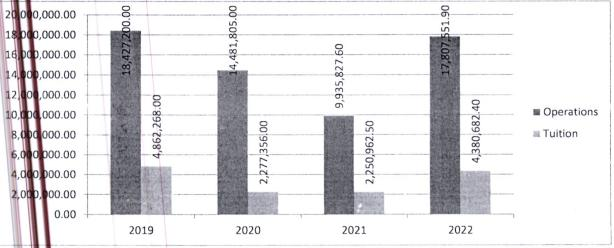
From the table above, it shows like the farm is not in operation in the financial year 2021/2022.

All the receipts generated and payments made in the farm were treated as a vote head in the school fund account but not an independent account thus incorporated in the other receipts as well as in the financial year 2020/2020 and 2019/2019.

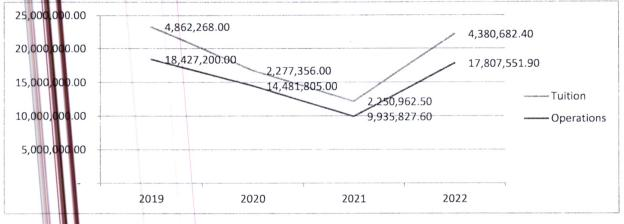
¥	ars					
	s/no	Description	2021/2022	2021/2021	2020/2020	2019/2019
			12 Months	6 Months	12 Months	12 Months
			Kshs	Kshs	Kshs	Kshs
	1	Operations Account	17,807,551.90	9,935,827.60	14,481,805.00	18,427,200.00
	2	Tuition Account	4,380,682.40	2,250,962.50	2,277,356.00	4,862,268.00
		Total	22,188,234.30	12,186,790.10	16,759,161.00	23,289,468.00
		Increase/ (Decrease)	10,001,444.20	(4,572,370.90)	(6,530,307.00)	1,216,185.32
		No of Students	1334	1108	1100	1047
		Ratio of Capitation per student	1:16,633.00	1:10,999.00	1:15,236.00	1:22,244.00
		Retained Capitation per student	5,611.00	11,245.00	7,008.00	-

# Capitation grants from the Ministry of Education for the year and a comparison of the last three ears

## Trend over for the year and a comparison of the last three years



## Trend over for the year and a comparison of the last three years



As per the Ministry of Education fee guidelines each student is expected to receive Free Day Secondary Education (FDSE) capitation of Kshs 22,244.00 per year.

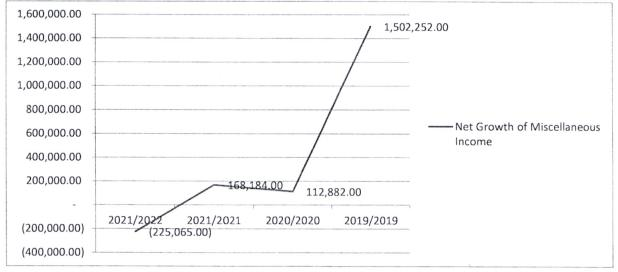
As shown in the table above, the school fully acknowledged 100% of the Free Day Secondary Education capitation received during the financial year 2019/2019.

In the financial year 2020/2020, 2021/2021 and 2021/2022 Ministry of Education retained Kshs 5,611.00, Kshs 11,245.00 and Kshs 7,008.00 respectively of the expected capitation per student.

## <u>Overview of Net Growth of Miscellaneous Income Generating Activities (Note 18) a comparison</u> of the last three years

Sno	Description	2021/2022	2021/2021	2020/2020	2019/2019
		12 Months	6 Months	12 Months	12 Months
		Kshs	Kshs	Kshs	Kshs
1	Net Miscellaneous Income(s)	(225,065.00)	168,184.00	112,882.00	1,502,252.00
	Total	(225,065.00)	168,184.00	112,882.00	1,502,252.00
	Increase/ (Decrease)	(393,249 00)	55,302.00	(1,389,370.00)	731,409.00

## Trend over for the year and a comparison of the last three years



The net growth of miscellaneous income for the financial year 2021/2022 was a deficit of

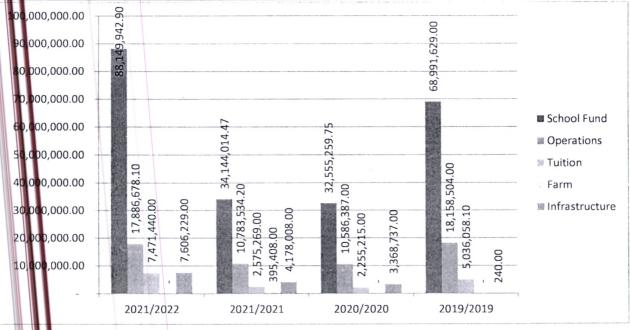
Kshs 225,065.00 as compared to Kshs 168,184.00 in the financial year 2021/2021 which represents a decrease of Kshs 393,249.00.

Both financial years 2021/2022 and 2021/2020 were greatly affected by the Covid-19 pandemic which hinders the accommodation of students from other schools whenever they have educational trips and hosting players in organized co-curricular activities for either regional and national levels by the Ministry of Education. From year 2020 to date, the school has been experiencing low farm output due to prolonged drought which had resulted from unprecedented climatic conditions.

the las	t three years				
<b>SNO</b>	Description	2021/2022	2021/2021	2020/2020	2019/2019
		12 Months	6 Months	12 Months	12 Months
		Kshs	Kshs	Kshs	Kshs
1	School Fund Account	88,149,942.90	34,144,014.47	32,555,259.75	68,991,629.00
2	Operations Account	17,886,678.10	10,783,534.20	10,586,387.00	18,158,504.00
3	Tuition Account	7,471,440.00	2,575,269.00	2,255,215.00	5,036,058.10
4	Infrastructure Account	7,606,229.00	4,178,008.00	3,368,737.00	240.00
5	Farm Account	-	395,408.00	-	-
	Total	121,114,290.00	52,076,233.67	48,765,598.75	92,186,431.10
	Increase/Decrease	69,038,056.33	3,310,634.92	(43,420,832.35)	12,256,187.12

## Diverview of growth in expenditure of the school as per accounts for the year and a comparison of

## Trend over for the year and a comparison of the last three years

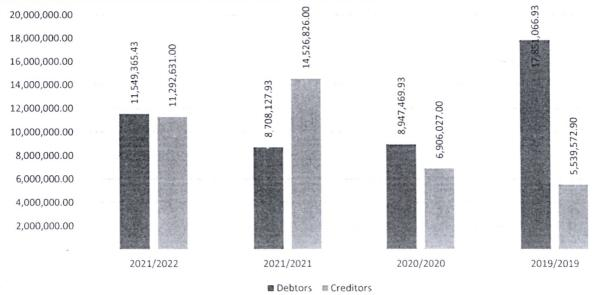


The financial year 2021/2022 shows an increase of growth in expenditure to Kshs 121,114,290.00 from Kshs 52, 076, 233.67 in the financial year 2021/2021 which has resulted from increase in activities during the year.

## Movement of debtors and creditors of the school for the year and a comparison of the last three years

SNO	Description	2021/2022	2021/2021	2020/2020	2019/2019
		12 Months	6 Months	12 Months	12 Months
		Kshs	Kshs	Kshs	Kshs
a	Debtors	11,549,365.43	8,708,127.93	8,947,469.93	17,851,066.93
	Total	11,549,365.43	8,708,127.93	8,947,469.93	17,851,066.93
	Increase/Decrease	2,841,237.50	(239,342.00)	(8,903,597.00)	(2,120,664.00)
b	Creditors	11,292,631.00	14,526,826.00	6,906,027.00	5,539,572.90
	Total	11,292,631.00	14,526,826.00	6,906,027.00	5,539,572.90
	Increase/Decrease	(3,234,195.00)	7,620,799.00	1,366,454.10	236,373.50

### Trend over for the year and a comparison of the last three years



Total debtors as at 30<sup>th</sup> June 2022 increased by Kshs 2,841,237.50 to Kshs 11,549,365.43 from Kshs 8,708,127.93 as at the end of the financial year 2020. The main contributors to the increase in total debtors are the students' having more fees balances.

Total creditors as at 30<sup>th</sup> June 2022 decreased by Kshs 3,234,195.00 compared to Kshs 14,526,826.00 as at the end of the financial year 2021. The main contributors to the decrease in total creditors are decrease in both trade creditors and prepaid fees.

## ) Teacher Student ratio

etween the month of 1<sup>st</sup> July 2021 and 30<sup>th</sup> June 2022, the status of the teaching staff is as follows: here are 50 teachers posted by the Teachers Service Commission and three (3) recruited by the Board of anagement. We are grateful that 1 teacher has been posted to school and two (2) teachers were promoted is deputy principals in other schools situated in Molo Sub County and Laikipia County.

vo (2) were transferred within Nakuru East Sub County. There was one retiree in April 2022.

Financial Year	No. of Teachers (TSC)	No. of Students	Teachers Student Ratio
To 30 <sup>th</sup> June 2022	50	1334	1:27
To 30 <sup>th</sup> June 2021	50	1108	1:22

The teacher student ratio lies at 1: 27 and we have a shortage of 9 teachers from the given CBE. This is due to subject specialization in Form 3 and Form 4.

Below is the table tabulating the shortage of teachers per subject combination:

Subject	Number of teachers required
Home Science	1
Business Studies/Geography	1
English/Literature	2
Mathematics/Business Studies	1
Chemistry/Mathematics	1
Biology/Mathematics	1
I.R. E	1
Total	9

Year	Enrolment	Mean	Transition	Transition	School	Comments
				(%)	Target	
2021	270	8.7148	253	93.7	10.8	Negative deviation of 2.3% transition rate. The least grade was D+ (1) out of 270 all qualified for TVET, middle level colleges and university
2020	243	8.9506	232	96.0	10.8	Positive deviation of 2.0 in transition rate. The least grade was a C (11) out of 243 all qualified for middle level colleges and university.
2019	233	9.4957	219	94.0	10.51	Positive deviation of 12.0 in transition rate and 1.4718 in the mean grade. Among top 20 schools in the country. The best performance in the last 5 years.
2018	251	8.0239	205	82.0	10.51	The performance of mathematics, biology and agriculture led to a negative deviation of 2% in transition rate and -0.2963 in the mean.

4

• 0

## c) Mean score in the year 2021, 2020, 2019 and 2018 KCSE:

xii

## ) Capacity of the school:

Currently the school has an enrolment of 1334 students and enrolment is expected to increase rapidly up to 1500 students by the end of the next financial year 2022/2023. Below is the table tabulating the capacity of the school facilities

led Current	Shortage 2	Comment The current dining hall has a capacity of 500 students. The school require two(2) more dining halls with capacity of 1000 students. The school has 6 laboratories.
1	2	500 students. The school require two(2) more dining halls with capacity of 1000 students.
1	2	more dining halls with capacity of 1000 students.
		students.
		The asheal has 6 laboratorias
		The school has o laboratories.
6		Three(3) laboratories are in use while the
0	-	other three(3) laboratories need to be
		furnished.
105	-	The school has enough toilets.
11	1	The school requires one(1) dormitory with
11	1	a capacity of 400 students.
21	12	The school has a shortfall of 14 classes to
21	15	accomodate 600 students.
	11	105 - 11 1

## e) Development projects carried out by the school:

o Project	Year	Status	Amount (Kshs)	Source of Funding
Completion of 3No. Classrooms and a Ramp	2021-2022	On-going	7,588,980.00	Maintenance & Improvement

Willy R. Kariuki (Mr) Chairman, Board of Vanagement

Nakuru Girls' High School Date: 30<sup>th</sup> May 2024

Rose Jepleting Rono (Mrs) Secretary, Board of Management/ Principal Nakuru Girls' High School Date: 30<sup>th</sup> May 2024

Anthony Njoroge Kamau (Mr)

**Finance Officer** 

Nakuru Girls' High School Date: 30<sup>th</sup> May 2024



xiii

## 4. Statement of School Management Responsibility

Section 81 (1) of the Public Finance Management Act, 2012 requires that, at the end of each financial year, each National Government School shall prepare financial statements in respect of that school. Section 81 (3) requires the financial statements so prepared to be in a form that complies with relevant accounting standards as prescribed by the Public Sector Accounting Standards Board (PSASB) of Kenya from time to time.

Schedule 4 (Section 23) of the Education Act, 2013 requires the Board of Management of a public institution of basic education to be keep all proper books and records of accounts of the income, expenditure and assets of the institution.

The Board of Management of Nakuru Girls' High School accepts responsibility for the school's financial statements, which have been prepared on the Cash Basis Method of Financial Reporting, using appropriate accounting policies in accordance with International Public Sector Accounting Standards (IPSAS).

The Board of Management is of the opinion that the school's financial statements give a true and fair view of the school's transactions during the financial year ended 30<sup>th</sup> June, 2022, and of the school's financial position as at that date.

Willy R. Kariuki (Mr) Chairman, Board of Management

Nakuru Girls' High School Date: 30<sup>th</sup> May 2024

Rose Jepleting Rono (Mrs) Secretary, Board of Management/ Principal Nakuru Girls' High School Date: 30<sup>th</sup> May 2024



Anthony Njoroge Kamau (Mr)

**Finance Officer** 

Nakuru Girls' High School Date: 30<sup>th</sup> May 2024

## **REPUBLIC OF KENYA**

Telephone: +254-(20) 3214000 Email info@oagkenya.go.ke Webshewww.oagkenya.go.ke



HEADQUARTERS Anniversary Towers Monrovia Street P.O Box 30084-00100 NAIROBI

## REPORT OF THE AUDITOR-GENERAL ON NAKURU GIRLS' HIGH SCHOOL FOR THE YEAR ENDED 30 JUNE, 2022 - NAKURU COUNTY

## PREAMBLE

draw your attention to the contents of my report which is in three parts:

- Report on the Financial Statements that considers whether the financial statements are fairly presented in accordance with the applicable financial reporting framework, accounting standards and the relevant laws and regulations that have a direct effect on the financial statements.
- Report on Lawfulness and Effectiveness in Use of Public Resources which considers compliance with applicable laws, regulations, policies, gazette notices, circulars, guidelines and manuals and whether public resources are applied in a prudent, efficient, economic, transparent and accountable manner to ensure the Government achieves value for money and that such funds are applied for the intended purpose.
- Report on Effectiveness of Internal Controls, Risk Management and Governance which considers how the entity has instituted checks and balances to guide internal operations. This responds to the effectiveness of the governance structure, risk management environment and internal controls, developed and implemented by hose charged with governance for orderly, efficient and effective operations of the entity.

An unmodified opinion does not necessarily mean that an entity has complied with all relevant laws and regulations and that its internal controls, risk management and governance systems are properly designed and were working effectively in the financial year under review.

The three parts of the report are aimed at addressing the statutory roles and responsibilities of the Auditor-General as provided by Article 229 of the Constitution, the Public Finance Management Act, 2012 and the Public Audit Act, 2015. The three parts of the report when read together constitute the report of the Auditor-General.

REPORT ON THE FINANCIAL STATEMENTS

## **Qualified Opinion**

I have audited the accompanying financial statements of Nakuru Girls' High School – Nakuru County set out on pages 1 to 14, which comprise of the statement of assets

Report of the Auditor-General on Nakuru Girls High School for the year ended 30 June, 2022 - Nakuru County

and liabilities as at 30 June, 2022, statement of receipts and payments, statement of cash flows and statement of budgeted versus actual amounts for the year then ended, and a summary of significant accounting policies, notes to the financial statements and other important disclosures in accordance with the provisions of Article 229 of the Constitution of Kenya and Section 35 of the Public Audit Act, 2015. I have obtained all the information and explanations which to the best of my knowledge and belief, were necessary for the purpose of the audit.

In my opinion, except for the effects of the matter described in the Basis for Qualified Opinion section of my report, the financial statements present fairly, in all material respects, the financial position of the Nakuru Girls' High School - Nakuru County as at 30 June, 2022, and of its financial performance and its cash flows for the year then ended, in accordance with International Public Sector Accounting Standards (Cash Basis) and comply with the Public Finance Management Act, 2012 and the Basic Education Act, 2013.

## **Basis for Qualified Opinion**

#### Long Outstanding Student Accounts Receivables

The statement of financial assets and financial liabilities reflects accounts receivables balance of Kshs.11,549,365 in respect of fees arrears as disclosed in Note 14 to the financial statements. Included in the balance are receivables amounting to Kshs.7,669,902 or 66% which had been outstanding for more than one (1) year. However, there was no policy on the impairment of long outstanding fees arrears casting doubt on the fair value of the accounts receivables balance.

In the circumstances, the accuracy and full recoverability of the outstanding receivables balance of Kshs.11,549,365 could not be confirmed.

The audit was conducted in accordance with the International Standards of Supreme Audit Institutions (ISSAIs). I am independent of the Nakuru Girls' High School Management in accordance with ISSAI 130 on the Code of Ethics. I have fulfilled other ethical responsibilities in accordance with the ISSAI and in accordance with other ethical requirements applicable to performing audits of financial statements in Kenya. I believe that the audit evidence I have obtained is sufficient and appropriate to provide a basis for my qualified opinion.

#### **Emphasis of Matter**

#### **Budgetary Control and Performance**

The statement of budgeted versus actual amounts reflects total receipts budget of Kshs.121,113,910 and actual receipts of Kshs.117,453,202 resulting to an underfunding of Kshs.3,660,708. However, the School spent an amount of Kshs.121,114,290 against actual receipts of Kshs.117,453,202 resulting to over-utilization of Kshs.3,661,088.

The under-funding affected the planned activities and may have impacted negatively on service delivery to the public.

Report of the Auditor-General on Nakuru Girls High School for the year ended 30 June, 2022 - Nakuru County

My opinion is not modified in respect of this matter.

## Key Audit Matters

Key audit matters are those matters that, in my professional judgment, are of most significance in the audit of the financial statements. There were no key audit matters to report in the year under review.

## Other Matter

## Unresolved Prior Year Matters

In the audit report of the previous year, several issues were raised under the Report on Financial Statements, Report on Lawfulness and Effectiveness in Use of Public Resources and Report on Effectiveness of Internal Controls, Risk Management and Governance. However, Management had not resolved the issues as at 30 June, 2022.

# REPORT ON LAWFULNESS AND EFFECTIVENESS IN USE OF PUBLIC RESOURCES

## Conclusion

As required by Article 229(6) of the Constitution, based on the audit procedures performed, except for the matters described in the Basis for Conclusion on Lawfulness and Effectiveness in Use of Public Resources section of my report, I confirm that, nothing else has come to my attention to cause me to believe that public resources have not been applied lawfully and in an effective way.

## Easis for Conclusion

## 1. Failure to Transfer Infrastructure Funds from the Operations Bank Account

The statement of receipts and payments reflects operations grants amount of Kshs.17,807,552 as disclosed in Note 2 to the financial statements. Included in the grants amount is Kshs.2,499,500 in respect of infrastructure grants not transferred to the infrastructure bank account for the maintenance and improvement of the School's facilities as at 30 June, 2022. This was contrary to the Ministry of Education Circular Ref. No: MOE.HQS/3/13/3 dated 16 June, 2021 which directs that infrastructure grants as well as maintenance and improvement funds should be transferred to the School infrastructure account fifteen days upon receipt of the funds in the operations account.

In the circumstances, Management was in breach of the Ministry of Education's directive.

## 2. Integular Transfer of Funds to Kenya Secondary Schools Heads Association

The statement of receipts and payments reflects boarding and school fund payments amount of Kshs.88,149,943 as disclosed in Note 10 to the financial statements. Included in the expenditure is an amount of Kshs.688,000 transferred to Kenya Secondary Schools Heads Association (KESSHA). However, KESSHA is a welfare organization that draws its membership from school principals only. The organization is not defined in Government funding system and there is no assurance that it has implemented effective, efficient, and transparent financial management and internal control systems to manage the funds transferred by schools.

In the circumstances, the School may not have received value for the amount of Kshs.688,800 transferred to the Association.

## 3. Failure to Prequalify Suppliers

Review of the procurement procedures for the period under review revealed that the School did not have a prequalified list of suppliers as per the provisions of Section 57(1) of the Public Procurement and Asset Disposal Act, 2015 which requires the head of the procurement function of a procuring entity to maintain and update lists of registered suppliers, contractors and consultants in the categories of goods, works or services according to its procurement needs.

In the circumstances, Management was in breach of the law.

## 4. Irregular Procurement of Infrastructure Projects

The statement of receipts and payments reflects an amount of Kshs.7,606,229 in respect of payments for infrastructure as disclosed in Note 9 to the financial statements. This amount was incurred in the construction of three (3) classrooms through labour based contract.

Review of the tender documents provided for audit revealed the following irregularities in the procurement of labour services;

- i. The labour contract was through an open tender. There was no evidence that the process complied with Section 96(1),(2) and (5) of the Public Procurement and Asset Disposal Act, 2015. A notice be put in public places which was not evidenced and also did not meet the criteria of open tender advertisement.
- ii. The evaluation minutes were not as per Section 80 of the Public Procurement and Asset Disposal Act, 2015. The Tender Committee Members did not have an individual score and there was no scoresheet of how each contractor scored on the various evaluation sections.
- iii. The lowest bidder who had quoted a price of Kshs.1,919,950 was dropped on the basis of not having previous experience and the contract awarded to the highest bidder who had quoted an amount of Kshs.3,262,172. Upon evaluation of their bid document, the lowest bidder had attached evidence of extensive experience. No explanation had been given in the evaluation minutes on why the evidence attached had been discredited. Had this bidder been awarded the contract, the School would have saved Kshs.1,341,222.

A professional opinion was not prepared as required by Section 84 of the Public Procurement and Asset Disposal Act, 2015.

Report of the Auditor-General on Nakuru Girls High School for the year ended 30 June, 2022 - Nakuru County

Further, the School used suppliers to supply materials in three categories; hardware materials, electrical accessories and quarry materials at a cost of Kshs.1,674,710, Kshs.38,550 and Kshs.3,932,605 respectively. However, the suppliers were single sourced contrary to the Second Schedule of the Public Procurement and Asset Disposal Regulations, 2020 on procurement threshold.

In the circumstances, the School Management was in breach of the law.

## 5. Long Outstanding Accounts Payables

The statement of financial assets and liabilities reflects accounts payables of Kshs.11,292,631 comprising trade creditors of Kshs.9,155,140 and prepaid fees of Kshs.2,137,491. Analysis of creditor aging analysis revealed an amount of Kshs.957,300 had been outstanding for over three (3) years.

n the circumstances, the School is at risk of incurring penalties for failure to settle its obligations as and when they fall due.

# 6. Non-Compliance with the Public Sector Accounting Standards Board Reporting Requirements

Review of the financial statements revealed that the values in the financial statements are not rounded to the nearest Kenya Shillings as provided under significant accounting policies on statements of compliance and basis for preparation of the financial statements.

In the circumstances, Management did not comply with the PSASB reporting template requirements.

The audit was conducted in accordance with ISSAI 4000. The standard requires that I comply with ethical requirements and plan and perform the audit to obtain assurance about whether the activities, financial transactions and information reflected in the financial statements comply in all material respects, with the authorities that govern them. I believe that the audit evidence I have obtained is sufficient and appropriate to provide a basis for my conclusion.

# REPORT ON THE EFFECTIVENESS OF INTERNAL CONTROLS, RISK MANAGEMENT AND GOVERNANCE

## Conclusion

As required by Section 7(1)(a) of the Public Audit Act, 2015 and based on the audit procedures performed, except for the matter described in the Basis for Conclusion on the Effectiveness of Internal Controls, Risk Management and Governance section of my report, I confirm that nothing else has come to my attention to cause me to believe that internal controls, risk management and governance were not effective.

Report of the Auditor-General on Nakuru Girls High School for the year ended 30 June, 2022 - Nakuru County

## **Basis for Conclusion**

## Failure to Constitute the Audit Committee

The School had not constituted an audit committee as required by Section 61(2) of the Basic Education Act, 2013 which requires Board of Management of an institution of basic education to establish an audit committee.

In the circumstances, the School did not benefit from the oversight role and advice from the audit committee.

The audit was conducted in accordance with ISSAI 2315 and ISSAI 2330. The standards require that I plan and perform the audit to obtain assurance about whether effective processes and systems of internal controls, risk management and overall governance were operating effectively in all material respects. I believe that the audit evidence I have obtained is sufficient and appropriate to provide a basis for my conclusion.

## **Responsibilities of Management and those Charged with Governance**

Management is responsible for the preparation and fair presentation of these financial statements in accordance with International Public Sector Accounting Standards (Cash Basis) and for maintaining effective internal controls as Management determines is necessary to enable the preparation of financial statements that are free from material misstatement, whether due to fraud or error and for its assessment of the effectiveness of internal controls, risk management and overall governance.

In preparing the financial statements, Management is responsible for assessing the School's ability to continue to sustain its services, disclosing as applicable, matters related to sustainability of services and using the applicable basis of accounting unless Management is aware of the intention to terminate the School or to cease operations.

Management is also responsible for the submission of the financial statements to the Auditor-General in accordance with the provisions of Section 47 of the Public Audit Act, 2015.

In addition to the responsibility for the preparation and presentation of the financial statements described above, Management is also responsible for ensuring that the activities, financial transactions and information reflected in the financial statements are in compliance with the authorities which govern them, and that public resources are applied in an effective way.

Those charged with governance are responsible for overseeing the School's financial reporting process, reviewing the effectiveness of how Management monitors compliance with relevant legislative and regulatory requirements, ensuring that effective processes and systems are in place to address key roles and responsibilities in relation to overall governance and risk management, and ensuring the adequacy and effectiveness of the control environment.

Report of the Auditor-General on Nakuru Girls High School for the year ended 30 June, 2022 - Nakuru County

## Auditor-General's Responsibilities for the Audit

The audit objectives are to obtain reasonable assurance about whether the financial statements as a whole are free from material misstatement, whether due to fraud or error, and to issue an auditor's report that includes my opinion in accordance with the provisions of Section 48 of the Public Audit Act, 2015 and submit the audit report in compliance with Article 229(7) of the Constitution. Reasonable assurance is a high level of assurance, but is not a guarantee that an audit conducted in accordance with ISSAIs will always detect a material misstatement and weakness when it exists. Misstatements can arise from fraud or error and are considered material if, individually or in the aggregate, they could reasonably be expected to influence the economic decisions of users taken on the basis of these financial statements.

In addition to the audit of the financial statements, a compliance audit is planned and performed to express a conclusion about whether, in all material respects, the activities, inancial transactions and information reflected in the financial statements are in compliance with the authorities that govern them and that public resources are applied in an effective way, in accordance with the provisions of Article 229(6) of the Constitution and submit the audit report in compliance with Article 229(7) of the Constitution.

Further, in planning and performing the audit of the financial statements and audit of compliance, I consider internal controls in order to give an assurance on the effectiveness of internal controls, risk management and overall governance processes and systems in accordance with the provisions of Section 7(1)(a) of the Public Audit Act, 2015 and submit the audit report in compliance with Article 229(7) of the Constitution. My consideration of the internal controls would not necessarily disclose all matters in the internal controls that might be material weaknesses under the ISSAIs. A material weakness is a condition in which the design or operation of one or more of the internal control components does not reduce to a relatively low level the risk that misstatements caused by error or fraud in amounts that would be material in relation to the financial statements being audited may occur and not be detected within a timely period by employees in the normal course of performing their assigned functions.

Because of its inherent limitations, internal controls may not prevent or detect missiatements and instances of non-compliance. Also, projections of any evaluation of effectiveness to future periods are subject to the risk that controls may become inacequate because of changes in conditions, or that the degree of compliance with the policies and procedures may deteriorate.

As part of an audit conducted in accordance with ISSAIs, I exercise professional judgment and maintain professional skepticism throughout the audit. I also:

 Identify and assess the risks of material misstatement of the financial statements, whether due to fraud or error, design and perform audit procedures responsive to those risks, and obtain audit evidence that is sufficient and appropriate to provide a basis for my opinion. The risk of not detecting a material misstatement resulting from fraud is higher than for one resulting from error, as fraud may involve

Report of the Auditor-General on Nakuru Girls High School for the year ended 30 June, 2022 - Nakuru County

collusion, forgery, intentional omissions, misrepresentations, or the override of internal controls.

- Evaluate the appropriateness of accounting policies used and the reasonableness of accounting estimates and related disclosures made by the Management.
- Conclude on the appropriateness of Management's use of the applicable basis of accounting and based on the audit evidence obtained, whether a material uncertainty exists related to events or conditions that may cast significant doubt on the School's ability to continue to sustain its services. If I conclude that a material uncertainty exists, I am required to draw attention in the auditor's report to the related disclosures in the financial statements or, if such disclosures are inadequate, to modify my opinion. My conclusions are based on the audit evidence obtained up to the date of my audit report. However, future events or conditions may cause the School to cease to continue to sustain its services.
- Evaluate the overall presentation, structure and content of the financial statements, including the disclosures and whether the financial statements represent the underlying transactions and events in a manner that achieves fair presentation.
- Obtain sufficient appropriate audit evidence regarding the financial information and business activities of the School to express an opinion on the financial statements.
- Perform such other procedures as I consider necessary in the circumstances.

I communicate with Management regarding, among other matters, the planned scope and timing of the audit and significant audit findings, including any significant deficiencies in internal controls that are identified during the audit.

I also provide Management with a statement that I have complied with relevant ethical requirements regarding independence and communicate with them all relationships and other matters that may reasonably be thought to bear on my independence and where applicable, related safeguards.

FCPA AUDITOR-GENERAL

Nairobi

12 September, 2024

Description	Note	2021/2022	2021/2021
		12 Months	6 Months
Receipts		Kshs	Kshs
Capitation Grants for Tuition	1	4,380,682.40	2,250,962.50
Capitation Grants for Operations	2	17,807,551.90	9,935,827.60
Capitation Grants for Infrastructure	3	7,437,000.00	4,192,000.00
School Fund Income- Parents' Contributions	4	85,373,587.50	29,812,883.50
Miscellaneous Income(s)	5	2,454,380.00	373,870.00
Farm	6	-	529,722.00
Total Receipts		117,453,201.80	47,095,265.60
Payments			
Tuition	7	7,471,440.00	2,575,269.00
Operations	8	17,886,678.10	10,783,534.20
Infrastructure	9	7,606,229.00	4,178,008.00
Boarding and School Fund	10	88,149,942.90	34,144,014.47
Farm	11	-	395,408.00
Total Payments		121,114,290.00	52,076,233.67
Surplus/Deficit		(3,661,088.20)	(4,980,968.07)

## 6. Statement of Receipts and Payments for the Year Ended 30<sup>th</sup> June 2022

The accounting policies and explanatory notes to these financial statements form an integral part of the financial statements. The report covers the twelve months for the period ended 30<sup>th</sup> June 2022

(from  $1^{\text{st}}$  July 2021 to  $30^{\text{th}}$  June 2022) and accompanying comparatives cover the six months period ended  $30^{\text{th}}$  June 2021(from  $1^{\text{st}}$  January 2021 to  $30^{\text{th}}$  June 2021).

The financial statements should be read in conjunction with the accompanying notes.

The school financial statements were approved on 30<sup>th</sup> May 2024 and signed by:

Willy R. Kariuki (Mr) Chairman, Board of Management

Nakuru Girls' High School Date: 30<sup>th</sup> May 2024

Dumb

Rose Jepleting Rono (Mrs) Secretary, Board of Management/ Principal Nakuru Girls' High School Date: 30<sup>th</sup> May 2024



Anthony Njoroge Kamau (Mr)

**Finance Officer** 

Nakuru Girls' High School Date: 30<sup>th</sup> May 2024

Description	Note	2021/2022	2021/2021
		12 Months	6 Months
Financial Assets		Kshs	Kshs
Cash and Cash Equivalents			
Bank Balances	12	2,302,051.63	11,835,090.33
Cash Balances	13	26,092.00	229,574.00
Total Cash and Cash Equivalent		2,328,143.63	12,064,664.33
Account's Receivables	14	11,549,365.43	8,708,127.93
Total Financial Assets		13,877,509.06	20,772,792.26
Financial Liabilities			
A:counts Payables	15	11,292,631.00	14,526,826.00
Net Financial Assets		2,584,878.06	6,245,966.26
Represented By			
Fund Balance b/fwd	16	6,245,976.26	11,226,944.33
Surplus/Deficit for the year		(3,661,088.20)	(4,980,968.07)
Net Financial Position		2,584,878.06	6,245,966.26

## 7. Statement of Assets and Liabilities as at 30<sup>th</sup> June 2022

The accounting policies and explanatory notes to these financial statements form an integral part of the financial statements. The report covers the twelve months for the period ended 30<sup>th</sup> June 2022

(from 1<sup>st</sup> July 2021 to 30<sup>th</sup> June 2022) and accompanying comparatives cover the six months period ended 30<sup>th</sup> June 2021(from 1<sup>st</sup> January 2021 to 30<sup>th</sup> June 2021).

The financial statements should be read in conjunction with the accompanying notes.

The school financial statements were approved on 30<sup>th</sup> May 2024 and signed by:

Willy R. Kariuki (Mr) Chairman, Board of Management

Nakuru Girls' High School Date: 30<sup>th</sup> May 2024 Konne Jeneting Rono (N

Rose Jepleting Rono (Mrs) Secretary, Board of Management/ Principal Nakuru Girls' High School Date: 30<sup>th</sup> May 2024



The second secon

Anthony Njoroge Kamau (Mr)

**Finance Officer** 

Nakuru Girls' High School Date: 30<sup>th</sup> May 2024

Description	Notes	2021/2022	2021/2021
		12 Months	6 Months
Receipts for Operating Income		Kshs	Kshs
Capitation Grants for Tuition	1	4,380,682.40	2,250,962.50
Capitation Grants for Operations	2	17,807,551.90	9,935,827.60
Capitation Grants for Infrastructure	3	7,437,000.00	4,192,000.00
School Fund Income- Parents Contributions/ Fees	4	85,373,587.50	29,812,883.50
Miscellaneous Income(S)	5	2,454,380.00	373,870.00
Farm	6	-	529,722.00
Total Receipts		117,453,201.80	47,095,265.60
Payments			
Cash Outflows for Tuition	7	7,471,440.00	2,575,269.00
Cash Outflows for Operations	8	17,886,678.10	10,783,534.20
Cash Outflows for Boarding and School Fund	9	88,149,942.90	34,144,014.47
Cash Outflows for Farm	11	-	395,408.00
Total Payments		113,508,061.00	47,898,225.67
Net Cash Flow from Operating Activities		3,945,140.80	(802,960.07)
Adjusted For			
Changes in Accounts Receivables	14	(2,841,237.50)	239,342.00
Changes in Accounts Payable	15	(3,234,195.00)	7,620,799.00
Net Cash Flow from Operating Activities		(2,130,291.70)	7,057,180.93
Cashflow from Investing Activities			
Acquisition of Assets	10	(7,606,229.00)	(4,178,008.00)
Net Cash Flows from Investing Activities		(7,606,229.00)	(4,178,008.00)
Cashflow from Borrowing Activities			
Repayment of Principal Borrowings		-	-
Net Cash Flow from Financing Activities		-	-
Net Increase in Cash and Cash Equivalents		(9,736,520.70)	2,879,172.93
Cash and Cash Equivalent at Beginning of the Year		12,064,674.33	9,185,501.40
Cash and Cash Equivalent at End of the Year		2,328,153.63	12,064,674.33

#### 8. Statement of cash flows for the year ended 30<sup>th</sup> June 2022

The above presentation of cash flow statement uses the direct method of cash flow presentation which is encouraged under IPSAS.

The accounting policies and explanatory notes to these financial statements form an integral part of the financial statements. The report covers the twelve months for the period ended 30<sup>th</sup> June 2022 (from 1<sup>st</sup> July 2021 to 30<sup>th</sup> June 2022) and accompanying comparatives cover the six months period ended 30<sup>th</sup> June 2021(from 1<sup>st</sup> January 2021 to 30<sup>th</sup> June 2021).

The school financial statements were approved on 30<sup>th</sup> May 2024 and signed by:

Willy R. Kariuki (Mr) Chairman, Board of Management

Nakuru Girls' High School Date: 30<sup>th</sup> May 2024 Rose Jepleting Rono (Mrs) Secretary, Board of Management/ Principal

Anthony Njoroge Kamau (Mr)

**Finance Officer** 

Principal Nakuru Girls' High School HIGH S Nakuru Girls' High School Date: 30th May 2024 Date: 30th May 2024 3 0 MAY 202 Ox 1352.20

Statement of budgeted versus actua	al amounts for the year ended 30 <sup>th</sup> June 2022
------------------------------------	--

	Original	Adjust	Final	Actual on	% of
Receipt/Expenses Item	Budget	ments	Budget	Comparable	Utilization
				Basis	
	а	b	$\mathbf{c} = \mathbf{a} + \mathbf{b}$	d	$\mathbf{e} = \mathbf{d}/\mathbf{c}$
Receipts	Kshs	Kshs	Kshs	Kshs	
<ol> <li>Capitation Grant on Fuition</li> </ol>					
Exercise Books	999,700.00	-	999,700.00	399,604.00	39.97%
Lab.Equipment	721,500.00	-	721,500.00	542,940.00	75.25%
T/L Materials	1,935,700.00	-	1,935,700.00	1,592,834.40	82.29%
Internal Exam	1,071,200.00	-	1,071,200.00	977,580.00	91.26%
Rel/Lib (Textbooks)	659,100.00	-	659,100.00	639,624.00	97.05%
SMASSE	260,000.00	-	260,000.00	228,100.00	87.73%
(2) Capitation Grant on Operations					
Local, Travel & Transport	1,300,000.00	-	1,300,000.00	1,264,817.00	97.29%
Electricity, Water & Conservancy	2,600,000.00	-	2,600,000.00	2,597,576.00	99.91%
Repair, Maintenance & Improvements	3,705,000.00	-	3,705,000.00	2,437,000.00	65.78%
Activ ty	1,950,000.00	-	1,950,000.00	-	0.00%
Medical/Insurance	2,600,000.00	-	2,600,000.00	1,297,687.10	49.91%
Personal Emoluments	10,920,000.00	-	10,920,000.00	10,122,838.00	92.70%
Administration Costs	195,000.00		195,000.00	87,633.80	44.94%
(3) Capitation On Infrastructure					
3no. Classrooms	7,588,980.00	-	7,588,980.00	7,437,000.00	98.00%
(4) Fees Charged on Parents					
Boarding, Equipment & Stores	50,833,158.00	-	50,833,158.00	53,241,233.50	104.74%
Local Transport & Travelling	12,637,155.00	-	12,637,155.00	13,234,141.00	104.72%
Electricity, Water & Conservancy	5,332,842.00	-	5,332,842.00	5,586,100.00	104.75%
Repair Maintenance & Improvement	3,883,980.00	-	3,883,980.00		99.61%
Activity	981,267.00	-	981,267.00	932,438.00	95.02%
Personal Emoluments	4,112,429.00	-	4,112,429.00	4,301,756.00	104.60%
Administration Costs	4,076,899.00	-	4,076,899.00	4,209,214.00	103.25%
(5) Miscellancous Income(s)					
Income From Farming/Dairy Activities	2,000,000.00	-	2,000,000.00	1,779,180.00	88.96%
Accomodation	600,000.00	-	600,000.00	557,200.00	92.87%
Tender	150,000.00	-	150,000.00	118,000.00	78.67%
Total Income	121,113,910.00	-	121,113,910.00	117,453,201.80	96.98%

(6) Expenditure on Tuition					
Exercise Books	999,700.00	-	999,700.00	2,231,433.00	223.21%
Lab.Equipment	721,500.00	-	721,500.00	971,553.00	134.66%
T/L Materials	1,935,700.00	-	1,935,700.00	2,425,700.00	125.31%
Internal Exam	1,071,200.00	-	1,071,200.00	1,091,740.00	101.92%
Ref/Lib (Textbooks)	659,100.00	-	659,100.00	522,074.00	79.21%
SMASSE	260,000.00	-	260,000.00	228,100.00	87.73%
Bank Charges	-	-	-	840.00	0.00%
(7) Expenditure on Operations					
Local, Transport & Travelling	1,300,000.00	-	1,300,000.00	1,264,662.00	97.28%
Electricity, Water & Conservancy	2,600,000.00	-	2,600,000.00	2,596,529.00	99.87%
Repair, Maintenance & Improvement	3,705,000.00	-	3,705,000.00	2,437,000.00	65.78%
Activity	1,950,000.00	-	1,950,000.00	-	0.00%
Medical/Insurance	2,600,000.00	-	2,600,000.00	1,297,687.10	49.91%
Personal Emoluments	10,920,000.00	-	10,920,000.00	10,203,300.00	93.44%
Administration Costs	195,000.00		195,000.00	87,500.00	44.87%
(8) Expenditure on					
Infrastructure					
3no. Classrooms	7,588,980.00	-	7,588,980.00	7,605,209.00	100.21%
Bank Charges	-	-	-	1,020.00	0.00%
(9) Expenditure on School Fund/Boarding					
Boarding, Equipment & Stores	50,833,158.00	-	50,833,158.00	53,067,978.67	104.40%
Local, Transport & Travelling	12,637,155.00	-	12,637,155.00	12,927,034.00	102.29%
Electricity, Water & Conservancy	5,332,842.00	-	5,332,842.00	6,395,060.00	119.92%
Repair, Maintenance & Improvement	3,883,980.00		3,883,980.00	3,652,720.00	94.05%
Activity	981,267.00	-	981,267.00	856,792.00	87.31%
Personal Emoluments	4,112,429.00		4,112,429.00	4,106,136.00	99.85%
Administration Costs	4,076,899.00		4,076,899.00	4,464,777.23	109.51%
Expenses on Miscellaneous Income	4,070,899.00		4,070,899.00	4,404,777.25	109.5176
Income from Farming/Dairy Activities	2,000,000.00	-	2,000,000.00	2,006,666.00	100.33%
Accomodation	600,000.00	-	600,000.00	555,854.00	92.64%
Tender	150,000.00	-	150,000.00	116,925.00	77.95%
Total Expenditure	121,113,910.00	-	121,113,910.00	121,114,290.00	100.00%

•

## **Budget Commentary**

- i. The school received 96.98% of the expected revenue from 1<sup>st</sup> July 2021 to 30<sup>th</sup> June 2022.
- ii. The school utilized 100.00% of the fees collected from 1<sup>st</sup> July 2021 to 30<sup>th</sup> June 2022.

#### 0. Significant Accounting Policies

he principal accounting policies adopted in the preparation of these financial statements are set out below:

## Statement of compliance and basis of preparation

The financial statements have been prepared in accordance with and comply with International Public Sector Accounting Standards (IPSAS) with particular emphasis on Cash Basis Financial Reporting under the Cash Basis of Accounting and applicable government legislations and regulations. The financial statements comply with and conform to the form of presentation prescribed by the Public Sector Accounting Standards Board of Kenya.

This cash basis of accounting has been supplemented with accounting for; a) receivables that include school fees from parents, imprest, salary advances and other receivables and b) payables that include deposits and retentions and payables from operations.

The financial statements are presented in Kenya Shillings, which is the functional and reporting currency of the school, and all values are rounded to the nearest Kenya Shilling (Kshs). The accounting policies adopted have been consistently applied to all the years presented.

#### **Recognition of receipts and payments**

The school recognises all receipts from the various sources when the event occurs, and the related cash has actually been received by the school. In addition, the school recognises all expenses when the event occurs, and the related cash has actually been paid out by the school. Income arising from school fees is recognised when the event occurs whether cash is received or not. Expenditure arising from operations is recognised when the event occurs irrespective of receipt of cash.

#### **In-kind contributions**

In-kind contributions are donations that are made to the school in the form of actual goods and/or services rather than in money or cash terms. These donations may include vehicles, equipment or personnel services. Where the financial value received for in-kind contributions can be reliably determined, the school includes such value in the statement of receipts and payments both as a receipt and as a payment in equal and opposite amounts; otherwise, the contribution is not recorded.

#### Cash and cash equivalents

Cash and cash equivalents comprise cash on hand and cash at bank, short-term deposits on call and highly liquid investments with an original maturity of three months or less, which are readily convertible to known amounts of cash and are subject to insignificant risk of changes in value. Bank account balances include amounts held at various financial institutions at the end of the financial year.

#### **Accounts Receivable**

For the purposes of these financial statements, imprests and advances to authorised public officers and/or institutions which were not surrendered or accounted for at the end of the financial year are treated as receivables. Accounts receivables also include school fees billed to parents for services rendered but not paid. This is an enhancement to the cash accounting policy. Other accounts receivables are disclosed in the financial statements.

#### 6. Accounts Payable

For the purposes of these financial statements, deposits and retentions held on behalf of third parties have been recognized as accounts payables. This is in recognition of the government practice of retaining a portion of contracted services and works pending fulfilment of obligations by the contractor and to hold deposits on behalf of third parties. Payables also include expenditure incurred for the purchase of goods, works and services that has been rendered and not settled. This is an enhancement to the cash accounting policy adopted for public secondary schools. Other liabilities are disclosed in the financial statements.

#### 7. Non-current assets

Non-current assets are expensed at the time of acquisition while disposal proceeds are recognized as receipts at the time of disposal. However, the acquisitions and disposals are reflected in the school fixed asset register a summary of which is provided as a memorandum to these financial statements.

#### 8. Budget

The budget is developed on the same accounting basis (cash basis), the same accounts classification basis, and for the same period as the financial statements. The school's budget was approved by the School Board of Management and adopted by the parents for implementation in an Annual General Meeting (A.G.M). A comparison of the actual performance against the comparable budget for the financial year under review has been included in the financial statements.

#### 9. Comparative figures

Where necessary comparative figures for the previous financial year have been amended or reconfigured to conform to the required changes in presentation.

#### 10. Subsequent events

There have been no events subsequent to the financial year end with a significant impact on the financial statements for the year ended 30<sup>th</sup> June 2022.

## 1. Notes to the Financial Statements

## 1 Capitation Grants for Tuition

Description	2021/2022	2021/2021	
	12 Months	6 Months	
	Kshs	Kshs	
Exercise books	399,604.00	162,868.00	
Laboratory equipment	542,940.00	69,804.00	
Teaching / learning materials	1,592,834.40	1,133,507.50	
Internal exams	977,580.00	79,776.00	
Textbooks and reference materials	639,624.00	749,607.00	
SMASSE	228,100.00	55,400.00	
Total	4,380,682.40	2,250,962.50	

## 2 Capitation Grants for Operations

Description	2021/2022	2021/2021
	12 Months	6 Months Kshs
	Kshs	
Personnel emoluments	10,122,838.00	2,341,224.00
Repairs and maintenance	2,437,000.00	4,159,000.00
Local transport / travelling	1,264,817.00	445,064.00
Electricity and water	2,597,576.00	1,326,316.00
Medical	1,297,687.10	861,166.20
Administration costs	87,633.80	803,057.40
Activity	-	-
Fotal	17,807,551.90	9,935,827.60

## Capitation Grants for Infrastructure

Description	2021/2022	2021/2021
	12 Months	6 Months
	Kshs	Kshs
Maintenance and Improvement (MOE & School Fund)	7,437,000.00	4,192,000.00
Total	7,437,000.00	4,192,000.00

## 4 School Fund Income - Parents' Contribution/Fees

Description	2021/2022	2021/2021
	12 Months	6 Months Kshs
	Kshs	
Eparding, Equipment & Stores	53,241,233.50	14,681,533.50
Local transport / travelling	13,234,141.00	3,018,023.00
E ectricity, Water & Conservancy	5,586,100.00	2,703,330.00
Repairs and maintenance	3,868,705.00	1,400,814.00
Activity	932,438.00	587,400.00
Personnel emoluments	4,301,756.00	5,897,520.00
Administration costs	4,209,214.00	1,524,263.00
Fotal	85,373,587.50	29,812,883.50

## 5 Miscellaneous Income(s)

Description	2021/2022	2021/2021
	12 Months	6 Months Kshs
	Kshs	
Tender	118,000.00	-
Farm	1,779,180.00	-
Accomodation	557,200.00	373,870.00
Total	2,454,380.00	373,870.00

• 2 .

## 6 Farm Income

Description	2021/2022	2021/2021
	12 Months	6 Months
	Kshs	Kshs
Farm Output	-	529,722.00
Total	-	529,722.00

#### 7 Tuition

Description	2021/2022	2021/2021
	12 Months	6 Months
	Kshs	Kshs
Exercise books	2,231,433.00	779,374.00
Laboratory equipment	971,553.00	207,515.00
Teaching / learning materials	2,425,700.00	359,229.00
Internal exams	1,091,740.00	423,780.00
Textbooks and reference materials	522,074.00	749,607.00
SMASSE	228,100.00	55,400.00
Bank Charges	840.00	364.00
Total	7,471,440.00	2,575,269.00

#### **8** Operations

Description	2021/2022	2021/2021
	12 Months	6 Months Kshs
	Kshs	
Personnel emoluments	10,203,300.00	3,180,151.00
Repairs and maintenance	2,437,000.00	4,192,000.00
Local transport / travelling	1,264,662.00	509,601.00
Electricity, Water & Conservancy	2,596,529.00	1,817,540.00
Medical	1,297,687.10	861,166.20
Administration costs	87,500.00	223,076.00
Total	17,886,678.10	10,783,534.20

9 Infrastructure		
Description	2021/2022	2021/2021
	12 Months	6 Months
	Kshs	Kshs
Construction of 3no. Classrooms and Ramp	7,605,209.00	4,177,708.00
Bank Charges	1,020.00	300.00
Total	7,606,229.00	4,178,008.00

## 10 Boarding and School Fund

Description	2021/2022	2021/2021
	12 Months	6 Months Kshs
	Kshs	
Boarding, Equipment & Stores	53,067,978.67	19,304,054.00
Local transport / travelling	12,927,034.00	4,216,972.00
Electricity, Water & Conservancy	6,395,060.00	2,117,352.00
Repairs and maintenance	3,652,720.00	-
Activity	856,792.00	131,908.00
Personnel emoluments	4,106,136.00	5,109,266.00
Administration costs	4,464,777.23	2,924,462.47
Expenses on Income Generating Activities	2,679,445.00	340,000.00
Fotal	88,149,942.90	34,144,014.47

•

Description	2021/2022	2021/2021
	12 Months	6 Months
	Kshs	Kshs
arm Expenses	-	395,408.00
Total	-	395,408.00

# 12 Bank Accounts

Name of Bank, Account No. & currency	Status	Bank Account Number	2021/2022	2021/2021
			12 Months	6 Months
			Kshs	Kshs
Thition Account	Active	01139025846200	105,476.30	398,986.90
Operations Account	Active	1101669888	370,172.50	3,449,298.70
School Fund Account	Active	0130269238233	628,318.30	779,888.80
School Fund Account	Active	1131692578	504,125.58	1,908,923.98
School Fund Account	Active	0102828828400	486,649.10	1,888,638.10
n rastructure Account	Active	0310298820551	202,995.85	3,275,039.85
Farm Account	Active	1198915803	4,314.00	134,314.00
Total			2,302,051.63	11,835,090.33

## 13 Cash in Hand

Description	2021/2022	2021/2021 6 Months Kshs
	12 Months Kshs	
Total	26,092.00	229,574.00

#### 14 Accounts Receivable

Description	2021/2022	2021/2021
	12 Months	6 Months
	Kshs	Kshs
Fees arrears	11,549,365.43	8,708,127.93
Total	11,549,365.43	8,708,127.93

## 14 b) Ageing Analysis of Accounts Receivable

Description	2021/2	2021/2022		2021/2021		
	12 Mor	12 Months       Kshs     % of the total		nths		
	Kshs			% of the total		
Less than 1 year	3,879,463.00	34%	1,131,323.00	13%		
Between 1 - 2 years	93,097.50	0.80%	1,598,908.00	18.36%		
Between 2 - 3 years	1,598,908.00	13.80%	866,570.00	9.95%		
Over 3 years)	5,977,896.93	51.80%	5,111,326.93	58.69%		
Total	11,549,365.43	100%	8,708,127.93	100%		

## 15 Accounts Payable

Description	2021/2022	2021/2021
	12 Months	6 Months
	Kshs	Kshs
Trade creditors (See ageing below and appendix 1)	9,155,140.00	10,932,335.00
Prepaid fees	2,137,491.00	3,594,491.00
Total	11,292,631.00	14,526,826.00

#### 15 b) Ageing Analysis of Accounts Payable

Description	2021/2	2021/2022		2021/2021		
	12 Mo	nths	6 Mon	ths		
	Kshs	% of the total	Kshs	% of the total		
Less than 1 year	8,197,840.00	89.54%	9,975,035.00	91.24%		
Between 1 - 2 years	-	-	-	-		
Between 2 - 3 years	-	-	-	-		
Over 3 years)	957,300.00	10.46%	957,300.00	8.76%		
Total	9,155,140.00	100%	10,932,335.00	100%		

## 16 Fund Balance Brought Forward

2021/2022	2021/2021
12 Months	6 Months
Kshs	Kshs
11,835,090.33	9,033,154.40
229,574.00	152,347.00
8,708,127.93	8,947,469.93
(14,526,826.00)	(6,906,027.00)
6,245,966.26	11,226,944.33
	12 Months           Kshs           11,835,090.33           229,574.00           8,708,127.93           (14,526,826.00)

## 7 Summary of Overview of Net Growth of Miscellaneous Income(s)

Description	2021/2022	2021/2021	2020/2020	2019/2019
	12 Months	6 Months	12 Months	12 Months
Incomes	Kshs	Kshs	Kshs	Kshs
Tender	118,000.00	-	105,000.00	181,000.00
Farm	1,779,180.00	529,722.00	1,920,537.00	5,446,399.00
Accomodation	557,200.00	373,870.00	-	9,959,686.00
Sudents' Id card	-	-	-	141,500.00
Total	2,454,380.00	903,592.00	2,025,537.00	15,728,585.00
Expenditures				
Tender	116,925.00	-	19,000.00	171,924.00
Farm	2,006,666.00	395,408.00	1,893,655.00	5,201,506.00
Accomodation	555,854.00	340,000.00	-	8,761,123.00
Students' Id card	-	-		91,780.00
Fotal	2,679,445.00	735,408.00	1,912,655.00	14,226,333.00
Net Growth Incomes				
Tender	1,075.00	-	86,000.00	9,076.00
Farm	(227,486.00)	134,314.00	26,882.00	244,893.00
Accomodation	1,346.00	33,870.00	-	1,198,563.00
Students' Id card	-	-	-	49,720.00
Total	(225,065.00)	168,184.00	112,882.00	1,502,252.00

#### Other important disclosure notes

IPSAS Cash Standard encourages an entity to disclose accrual related information in relation to an entity's assets and liabilities. The notes outlined below are disclosure notes in relation to the school's non-financial assets and liabilities.

• 3

## **18 Biological assets**

Description	Numbers	2021/2022	2021/2021
		12 Months	6 Months
		Kshs	Kshs
Cattle	58	1,599,000.00	1,599,000.00
Trees	520	1,560,000.00	1,560,000.00
Total		3,159,000.00	3,159,000.00

### 19 Stock/Inventory

Description	2021/2022	2021/2021	
	12 Months	6 Months	
	Kshs	Kshs	
Food stuffs	2,376,649.00	1,923,633.00	
Lab consumables	109,700.00	174,110.00	
Boarding Items	173,911.00	173,942.00	
Electricals Items	85,855.00	-	
Stationeries	3,547,244.94	1,224,304.00	
TOTAL	6,293,359.94	3,495,989.00	

## 2. Progress on Follow Up of Auditor Recommendations

The following is the summary of issues raised by the external auditor, and management comments that vere provided to the auditor.

Ref No	Issue/Observations from Auditor	Management Comments	Status: (Resolved/Not	Time Frame
			Resolved)	

KURU DIRLS 3 0 MAY 2024 ROSE J. RONO(MRS) RETARY BOM/PRINCIPAL SE Box 1352.20100 **DAΓE: 30<sup>TH</sup> MAY 2024** 

## 13. Annexes

## Annex 1 - Analysis of Pending Accounts Payable

Sno	Supplier Of Goods /Services	Balance B/F As At 01/07/2021	Original Amount	Total Outstanding Balances	Amount Paid To-Date	Net Outstanding Balance As At 30/06/2022	Comment
		Kshs	Kshs	Kshs	Kshs	Kshs	
		а	b	$\mathbf{c} = \mathbf{a} + \mathbf{b}$	d	$\mathbf{e} = \mathbf{c} - \mathbf{d}$	
	Infrastructure Account						
a	Construction of Buildings						
1	Shawa Suppliers & General Contractor	268,565.00	-	268,565.00	268,565.00	-	
2	Edward Njeru	-	365,750.00	365,750.00	-	365,750.00	
	Sub-Total (a)	268,565.00	365,750.00	634,315.00	268,565.00	365,750.00	
b	Supply of goods						
	Tuition Account						
1	Remo Stationers & Printers	13,000.00	513,630.00	526,630.00	13,000.00	513,630.00	
2	Patmat Bookshop	133,637.00	931,964.00	1,065,601.00	133,637.00	931,964.00	
3	Guaca Stationers Ltd	267,523.00	1,846,433.00	2,113,956.00	267,523.00	1,846,433.00	
4	Globeville Africa Ltd	-	204,160.00	204,160.00	-	204,160.00	
5	Eskarift Enterprises	284,780.00	-	284,780.00	284,780.00	-	
	Sub-Total (b)	698,940.00	3,496,187.00	4,195,127.00	698,940.00	3,496,187.00	
	School Fund						
1	Gilani's Supermarket	-	437,200.00	437,200.00	-	437,200.00	
2	Weaverbird Garments Manufacturers Ltd	-	467,925.00	467,925.00	-	467,925.00	
3	Mytiff Enterprises	-	123,979.00	123,979.00	-	123,979.00	
4	Samuel Muyanzi	-	336,000.00	336,000.00	-	336,000.00	
5	Datachem Industries Ltd	-	32,600.00	32,600.00	-	32,600.00	
6	Zen Pharmaceuticals	116,541.00	156,382.00	272,923.00	116,541.00	156,382.00	
7	Green World Feeds	468,800.00	231,800.00	700,600.00	468,800.00	231,800.00	
8	Brytlux Supplies Ltd	-	216,715.00	216,715.00	-	216,715.00	
9	Shirlsif Enterprises	-	40,500.00	40,500.00	-	40,500.00	
10	Floan Cereals & Shop Items	-	700,000.00	700,000.00	-	700,000.00	
11	Mache Hardware Stores	-	14,720.00	14,720.00	-	14,720.00	
12	Prime Mattress Ltd	105,000.00	48,000.00	153,000.00	105,000.00	48,000.00	
13	Hygienic Supermarket Ltd	532,597.00	-	532,597.00	532,597.00	-	
14	Alice Wangari Wachira	300,000.00	-	300,000.00	300,000.00	-	

nnu	al Report and Financia	al Statements fo	r the year ende	d 30 <sup>th</sup> June 2022			
15	Hygienic Butchery	234,400.00	-	234,400.00	234,400.00	-	
16	Transmega Kenya Ltd	11,710.00	-	11,710.00	11,710.00	-	
17	Weaver Bird Garments	417,835.00	-	417,835.00	417,835.00	-	
18	Five Stars Lightings	61,170.00	-	61,170.00	61,170.00	-	
19	Cymo Syfruits	75,700.00	-	75,700.00	75,700.00	-	
20	Mache Hardware Stores	576,965.00	-	576,965.00	576,965.00	-	
21	Eskarift Enterprises	476,760.00	-	476,760.00	476,760.00	-	
22	Watercore Ltd	106,860.00	-	106,860.00	106,860.00	-	
23	Guaca Stationers Ltd	876,707.00	-	876,707.00	876,707.00	-	
24	Burette Technologies Ltd	511,588.00	-	511,588.00	511,588.00	-	
25	Woolshop Ltd	957,300.00	-	957,300.00	-	957,300.00	
	Sub-Total (c)	5,829,933.00	2,805,821.00	8,635,754.00	4,872,633.00	3,763,121.00	
	School Fund						
с	Supply of Services						
1	Nakusoft Services	44,000.00	92,000.00	136,000.00	44,000.00	92,000.00	
2	Creative Metro Services Ltd	101,500.00	78,000.00	179,500.00	101,500.00	78,000.00	
3	Stephen Lovega Musa	-	82,500.00	82,500.00	-	82,500.00	
4	Euroten Services & Parts Centre	-	10,500.00	10,500.00	-	10,500.00	
5	Thomas & Associates Management Consultants	-	20,000.00	20,000.00	-	20,000.00	
t	Hemmsoft Solutions	-	10,680.00	10,680.00	-	10,680.00	
t	Jopo Electricals Ltd	-	236,000.00	236,000.00	-	236,000.00	
	First County Auto Services	-	160,616.00	160,616.00	-	160,616.00	
9	James Njoroge	-	254,100.00	254,100.00	-	254,100.00	
1	David Njuguna Kamau	-	10,710.00	10,710.00	-	10,710.00	
1	Kanjasa Enterprises	-	180,388.00	180,388.00	-	180,388.00	
12	CIC Group	-	124,571.00	124,571.00	-	124,571.00	
13	Nawassco Ltd	-	270,017.00	270,017.00	-	270,017.00	
14	BOM Employees	1,268,814.00	-	1,268,814.00	1,268,814.00	-	
Ľ	Jane Wambui	17,150.00	-	17,150.00	17,150.00	-	
16	Pauline Thuo	53,750.00	-	53,750.00	53,750.00	-	
8	Ngeton Electrical Services	297,710.00	-	297,710.00	297,710.00	-	
9	Swift Safety Services	427,120.00	-	427,120.00	427,120.00	-	
21	First County Auto Services	244,301.00	-	244,301.00	244,301.00	-	
2	James Obae	953,450.00	-	953,450.00	953,450.00	-	
23	Edward Njeru	52,000.00	-	52,000.00	52,000.00	-	
24	John Tonui	79,000.00	-	79,000.00	79,000.00	-	
25	Sanlam Insurance Ltd	596,102.00	-	596,102.00	596,102.00	-	
	Sub-Total (D)	4,134,897.00	1,530,082.00	5,664,979.00	4,134,897.00	1,530,082.00	
	grand total (e=a+b+c+d	10,932,335.00	8,197,840.00	19,130,175.00	9,975,035.00	9,155,140.00	

S/no	Asset class	Date purchased	Historical Cost b/f 01/07/2021	Addition during the year	Disposal during the year	Historical Cost c/f 30/06/2022
			Kshs	Kshs	Kshs	Kshs
1	Land	Balance b/f 01/07/2021	850,000,000.00	-	-	850,000,000.00
2	Buildings and Structure	Balance b/f 01/07/2021	340,540,000.00	10,508,024.00	-	351,048,024.00
3	Motor Vehicles	Balance b/f 01/07/2021	1+,660,000.00	-	-	14,660,000.00
4	Office Equipment, furniture and fittings	Balance b/f 01/07/2021	2,181,949.00	1,524,640.00	-	3,706,589.00
5	ICT Equipment and Other ICT Assets	Balance b/f 01/07/2021	6,133,204.00	138,500.00	-	6,271,704.00
6	Tools and Apparatus	Balance b/f 01/07/2021	1,708,730.00	197,400.00	-	1,906,130.00
7	Textbooks	Balance b/f 01/07/2021	5,543,710.00	147,182.00	-	5,690,892.00
8	Other Machinery and Equipment	Balance b/f 01/07/2021	6,717,000.00	-	-	6,717,000.00
9	Intangible assets- software	Balance b/f 01/07/2021	198,645.00	-	-	198,645.00
	Total		1,227,683,238.00	12,515,746.00	-	1,240,198,984.00

۰**۳**.

## Annex 2 - Summary of Fixed Assets Register

for the second s

17