


SELECT COMMITTEE ON NATIONAL GOVERNMENT CONSTITUENCIES
DEVELOPMENT FUND

REPORT ON OUTSTANDING FUNDS PAYABLE TO THE NATIONAL GOVERNMENT CONSTITUENCIES DEVELOPMENT FUND BY THE NATIONAL TREASURY

PARLIAMENT OF KENYA LIBRARY



CLERK'S CHAMBERS
DIRECTORATE OF AUDIT, APPROPRIATION &
OTHER SELECT COMMITTEES
PARLIAMENT BUILDINGS
NAIROBI
SEPTEMBER, 2021

TABLE OF CONTENTS

ANNEXTURES	3
ABBREVIATIONS	4
1.1 ESTABLISHMENT OF THE COMMITTEE	7
1.3 COMMITTEE SECRETARIAT	
2.0 INTRODUCTION	11
3.0 ALLOCATION AND RECEIPTS FOR THE FINANCIAL YEARS 2011/201	
4.0 PENDING RECEIPTS FOR 2011/12, 2013/14 AND 2014/15 FINANCIAL Y	EARS 13
4.1 Financial Year 2011/2012	13
4.2 2013/2014 Financial Year	14
4.3 2014/2015 Financial Year	15

ANNEXTURES

- 1) Minutes
- 2) Adoption list

ABBREVIATIONS

CEO - Chief Executive Officer

CoK - Constitution of Kenya

FAM - Fund Manager

ICT - Information Communication Technology

MoE - Ministry of Education

MP - Member of Parliament

NASC - National Assembly Select Committee

NG-CDF - National Government Constituency Development Fund

NGCDFC's - National Government Constituency Development Fund Committees

NT - National Treasury

PMCs - Project Management Committees

S.O - Standing Orders

CHAIRPERSONS FOREWORD

Pursuant to Section 50 of the NG-CDF Act of 2015, the Committee is mandated to oversee the policy framework and legislative matters that may arise in relation to the Fund and continually review the framework set out for the efficient delivery of development programmes financed through the Fund.

In view of the above, the Committee resolved to consider the matter of Ksh.4.976 billion arrears that is owed to the Fund by the National Treasury, with a view of deliberating on the reasons as to why the said arrears have been occasioned and determine the modalities of ensuring that the said arrears have been remitted by the National Treasury.

The Committee in its sitting held on 26th May 2021, established a sub committee comprising of the following seven members with a view to expedite on the resolution of the said matter:

- 1. Hon. Joseph Oyula, MP- Chairperson
- 2. Hon. Moses Lessonet, MP
- 3. Hon. Joshua Mwalyo, MP
- 4. Hon. George Kariuki, MP
- 5. Hon .Lodepe Nakara, MP
- 6. Hon. Benjamin Gathiru, MP
- 7. Hon .Sophia Abdi Noor, MP

The Sub-Committee established that the arrears of Ksh.4.973 billion refers to monies owed to the Fund by the National Treasury from Financial Years 2011/2012,2013/2014 and 2014/2015 non-remittance of the said funds has occasioned delays in completing projects in constituencies, hence denying citizens the enjoyment of the goods and services accruing from the planned projects.

From the analysis that was submitted by the NG-CDF Board on the arrears of Ksh.4.973 billion, it's evident that in Financial year 2011/2012 there is a balance of Ksh.541,750,000,while Financial Year 2013/2014 arrears is Kshs.2,128,500,000 and the arrears for Financial Year 2014/2015 is Kshs. 2,302,946,750 totaling Ksh. 4,973,196,750.

That, non-remittance of the said funds has negatively impacted implementation of projects in some constituencies such as Mandera West Constituency which has a balance of Ksh. Ksh.72, 133,983 in the Financial Year 2013/2014.

In its deliberations it was established that the said arrears do not require auditing since these funds have not been released by the National Treasury but it has resulted to under financing of planned programmes and projects at the Board Secretariat and in constituencies.

The Committee adopted the findings of the subcommittee as contained in this report that the Committee recommends the National Treasury provides for the Kshs 4,973,196,750 in the next supplementary budget to allow for completion of the planned projects in the affected

constituencies.

HON. WAFULA/WAMUNYINYI, MP

CHAIRPERSON, SELECT COMMITTEE CONSTITUENCIES DEVELOPMENT FUND

ON NATIONAL GOVERNMENT

1.0 PREFACE

1.1 ESTABLISHMENT OF THE COMMITTEE

- 1. The Select Committee on National Government Constituency Development Fund is established in accordance with the provisions of section 50 of the National Government Constituency Development Fund Act, 2015 and its functions include:
- a) To oversee the implementation of this Act and in this respect, shall after every two years submit a report to the National Assembly and where necessary, propose any amendments to this Act with respect to the quantum of funds repayable into the Fund in accordance with section 4 of the Act;
- b) To oversee the policy framework and legislative matters that may arise in relation to the Fund;
- c) To continually review the framework set out for the efficient delivery of development programmes financed through the Fund;
- d) To consider and report to the National Assembly, with recommendations, names of persons required to be approved by the National Assembly under this Act; and
- e) To carry out any other functions relevant to the work of the Fund.

1.2 COMMITTEE MEMBERSHIP

2. The Committee comprises of the following Members –

NO.	MEMBER'S NAME	POSITION	CONSTITUENCY	POLITICAL PARTY	
1.	Hon. Wafula Wamunyinyi, MP	Chairperson	Kanduyi	Ford Kenya	
2.	Hon. Omar Mohamed Maalim, MP	Vice- Chairperson	Mandera East Constituency	Economic Freedom Party	
3.	Hon. Fred Kapondi Chesebe, MP	Member	Mt. Elgon Constituency	Jubilee Party	
4.	Hon. Cornelly Serem, MP	Member	Aldai Constituency	Jubilee Party	
5.	Hon. Sharif Athman Ali, MP	Member	Lamu East Constituency	Jubilee Party	
6.	Hon. Onesmus Kimani Ngunjiri, MP	Member	Bahati Constituency	Jubilee Party	
7.	Hon. Sophia Abdi Noor, MP	Member	Ijara Constituency	Party of Reforms and Development	
8.	Hon. Moses Lessonet, MP	Member	Eldama Ravine	Jubilee Party	
9.	Hon. Joseph Oyula, MP	Member	Butula Constituency	ODM Party	
10.	Hon. Josphat G.Kabeabea, MP	Member	Tigania East Constituency	Jubilee Party	
11.	Hon. Benjamin Gathiru Mwangi, MP	Member	Embakasi Central	Jubilee Party	
12.	Hon. Ferdinard Wanyonyi, MP	Member	Kwanza Constituency	Ford Kenya	
13.	Hon. George Kariuki Macharia, MP	Member	Ndia Constituency	Jubilee Party	
14.	Hon. Janet Jepkemboi Sitienei, MP	Member	Turbo Constituency	Independent Member	
15.	Hon. Kasim Tandaza Sawa, MP	Member	Matuga Constituency	Amani National Congress	
16.	Hon. Fred Ouda, MP	Member	Kisumu Central Constituency	Orange Democratic Movement	

17.	Hon Jos MP	hua	Mwalyo,	Member	Masinga Constituency	Wiper Party
18.	Hon. Lo M.P	depe	Nakara,	Member	Turkana Central	ODM Party
19.	Hon. Ri MP	charc	l Tongi,	Member	Nyaribari Chache	Jubilee Party

1.3 COMMITTEE SECRETARIAT

3. The following staff facilitate the Committee: -

Mr. Hassan A. Arale-

-Second Clerk Assistant -Lead Clerk

Ms. Naserian Lotuai

- Second Clerk Assistant

Mr. Jonathan Lemurt

- Fiscal Analyst

Mr. Bonnie Mathooko

-Chief Research Officer

Ms. Christine Odhiambo

-Legal Counsel

Ms. John Mungai

- Audio Recording Officer

Mr. Joshua Lenambeti

-Sergeant at Arms

2.0 INTRODUCTION

- 4. The National Government Constituencies Development Fund (NG-CDF) is established under Section 4 of the NG-CDF Act 2015 as amended in 2016, with an objective of addressing poverty and regional development imbalances by dedicating a minimum of 2.5% of the National Government share of annual revenue as divided by the annual Division of Revenue Act enacted pursuant to Article 218 of the Constitution. The funds are geared towards community driven development projects in every constituency identified and implemented at grassroots level.
- 5. The Fund is managed by the NG-CDF Board, which is a Body Corporate established pursuant to Sections 14, 15 and 16 of Act. At the constituency level, the day to day management of the Fund is vested on the National Government Constituency Development Fund Committees that are in place in each of the 290 constituencies countrywide.
- 6. Section 34(1) of the NGCDF Act of 2015 on Basis for budget ceiling for Constituencies provides as follows: The budget ceiling for each constituency shall be the amount specified in section 4(1) divided equally among all constituencies subject to the provisions of section 8(1) and 23(1).
- 7. Where section 8 (1) of the NGCDF Act provides that a portion of the Fund, equivalent to five per centum (Emergency Reserve) remains unallocated and be available for emergencies that may occur within the Constituency.
- 8. Additionally, section 7(2) of the NGCDF Act states that: All funds allocated to a constituency shall be cumulative and shall be carried forward from one financial year to the next, including funds returned into the accounts in accordance with section 6(3) or funds which are not utilized for whatever reasons.

Section 6(3) of the NGCDF Act provides as follows: If for any reason a particular project is cancelled or discontinued during the financial year, funds allocated for such a project shall be returned to the Fund and credited to the account of the constituency from which the funds were withdrawn.

9. Section 23(1) of the NGCDF Act on Finances of the Board states that: "The expenditure for running the Board and related purposes shall be set aside at the beginning of the financial year and not more than five per centum of the total allocation to the Fund in the

financial year may be used for this purpose, the annual budget of which shall be approved by the Cabinet Secretary with the concurrence of the National Assembly Committee".

- 10. Based on the above provisions and confirmation of the approved budgetary provision for the Fund, the Board after setting aside amounts for running the Board allocates the balance of the funds to the Constituencies in equal share.
- 11. The monies are then released to the Constituencies and the Board Secretariat as received from the National Treasury. In some financial years, the actual receipts have been less than the budgeted amounts resulting to under financing of planned programmes and projects at the Board Secretariat and the Constituencies. Specifically, in the financial years 2011/12, 2013/14 and 2014/15 the difference between the approved budget and actual receipts totalled Kshs. 4.97675 billion which has not been provided for in subsequent budgets.

3.0 ALLOCATION AND RECEIPTS FOR THE FINANCIAL YEARS 2011/2012 TO DATE

12. The Fund's allocation and receipts relating to financial Years 2011/2012 to date is as tabulated below.

No.	Financial Year	Allocation Kshs	Amount Received Kshs	Amount in Arrears Kshs
	2020/2021	41,714,800,000	41,714,800,000	0
	2019/2020	41,714,800,000	41,714,800,000	0
	2018/2019	33,286,162,000	33,286,162,000	0
	2017/2018	29,800,000,000	29,800,000,000	0
	2016/2017	25,000,000,000	25,000,000,000	0
	2015/2016	35,213,000,000	35,213,000,000	0
1.	2014/2015	33,213,000,000	30,906,500,000	2,306,500,000
2.	2013/2014	23,062,000,000	20,933,500,000	2,128,500,000
3.	2012/2013	21,763,000,000	21,763,000,000	0
4.	2011/2012	22,978,000,000	22,436,250,000	541,750,000
	Total	307,744,762,000	262,053,212,000	18,691,550,000

13. In the financial year 2019/2020 an amount totalling Kshs 41.714 billion was allocated but only, Kshs 13.7148 billion was received. This was however provided for in the financial year 2020/2021 and the monies duly received.

4.0 PENDING RECEIPTS FOR 2011/12, 2013/14 AND 2014/15 FINANCIAL YEARS

14. The Fund has pending receipts amounting to Kshs **4.97319675 Billion** relating to financial Years 2011/2012, 2013/14 and 2014/15 as tabulated below.

No.	Financial Year	Allocation Kshs	Amount Received Kshs	Amount in Arrears Kshs
1	2014/2015	33,213,000,000	30,910,053,250	2,302,946,750
2	2013/2014	23,062,000,000	20,933,500,000	2,128,500,000
3	2011/2012	22,978,000,000	22,436,250,000	541,750,000
	Total	79,253,000,000	74,279,803,250	4,973,196,750

4.1 Financial Year 2011/2012

- 15. The National Government Constituencies Development Fund (NGCDF) was allocated a total of **Kshs 22.978 billion** for the 2011/12 financial year. From the allocation, Kshs 17.515 was normal allocation for 2011/12 financial year; Kshs. 3.663 billion was allocation toward conditional grant while Kshs 1.8 billion was allocation towards previous year's arrears.
- 16. The Board received a total of Kshs 22,436,250,000 as tabulated below:

Allocation /date	Amount Received
28/10/2011	1,500,000,000.00
22/11/2011	1,500,000,000.00
6/12/2011	1,500,000,000.00
13/01/2012	2,500,000,000.00
15/2/2012	1,757,500,000.00
16/3/2012	2,000,000,000.00
4/5/2012	2,378,750,000.00
22/6/2012	3,000,000,000.00
3/8/2012	6,300,000,000.00
Total Receipts	22,436,250,000.00

- 17. The Funds were disbursed to the Constituencies and the Board Secretariat as follows:
 - i. One hundred fifty four (154) constituencies received full allocation amounting to **Kshs** 12,383,847,477;
 - ii. Fifty six (56) constituencies received partial allocation amounting to **Kshs** 4,118,352,553 resulting to a balance of **Kshs** 487,350,000 (See Annex 1);
- iii. Two hundred nine(209) constituencies received full conditional grant allocation amounting to Kshs 3,645,557,113;
- iv. One(1) constituency received partial conditional grant allocation of **Kshs 17,042,857** leaving a balance of Kshs 400,000(See Annex 1);
- v. Kshs 525,450,000 was disbursed to the Board secretariat; and
- vi. **Kshs 1,746,000,000** was disbursed to constituencies towards previous financial years arrears

4.2 2013/2014 Financial Year

18. The Fund was allocated a total of **Kshs 23.062 billion** for the 2013/2014 financial year out of which Kshs.20.9335 billion was received as follows:

Date	Amount Received
Over disbursement	52,500,000.00
12/11/2013	1,000,000,000.00
20/11/2013	2,000,000,000
9/12/2013	1,000,000,000.00
11/12/2013	1,440,500,000.00
7/2/2014	1,440,500,000.00
12/2/2014	4,000,000,000.00
2/5/2014	1,000,000,000.00
19/5/2014	2,000,000,000.00
20/5/2014	1,000,000,000.00
3/6/2014	2,000,000,000.00
8/7/2014	4,000,000,000.00
Total Receipts	20,933,500,000.00


- 19. The Funds were disbursed to the Constituencies and the Board Secretariat as follows:
- i. Two hundred thirty (230) constituencies received full allocation amounting to Kshs 16,595,516,610;
- ii. Seventy (70) constituencies received partial allocation amounting to Kshs 3,249,883,390 leaving a balance of Kshs 2,128,500,000 (See Annex II); and
- iii. Kshs 1,088,100,000 was disbursed to the Board secretariat

4.3 2014/2015 Financial Year

20. The Fund was allocated a total of **Kshs.33.213 billion** for the 2014/2015 financial year out of which Kshs 30.91005325 billion was received as follows:

Date	Amount Received
06/10/2014	2,000,000,000.00
17/10/2014	1,000,000,000.00
22/10/2014	1,000,000,000.00
24/10/2014	4,303,250,000.00
15/12/2014	2,000,303,250.00
16/12/2014	1,999,696,750.00
23/01/2015	4,000,303,250.00
19/03/2015	2,000,000,000.00
27/03/2015	2,000,000,000.00
22/04/2015	4,303,250,000.00
04/06/2015	4,303,250,000.00
03/07/2015	2,000,000,000.00
Total Receipts	30,910,053,250.00

- 21. The Funds were disbursed to the Constituencies and the Board Secretariat as follows:
 - i. One hundred eighty (180) constituencies received full allocation amounting to Kshs 19,381,032,448;
 - ii. One hundred ten (110) constituencies received partial allocation amounting to Kshs 9,880,520,802 leaving a balance of Kshs 2,302,946,750. (See Annex III); and
- iii. Kshs 1,648,500,000 was disbursed to the Board secretariat.



5.0 COMMITTEE OBSERVATIONS

- 23. The Committee made the following observations:
 - 1) That, the National Treasury did not adhere to Section 4 of the NG-CDF Act of 2015 as amended in 2016, that states a minimum of 2.5% of the National Government share of annual revenue shall be allocated to the NG-CDF, as divided by the annual Division of Revenue Act enacted pursuant to Article 218, with an objective of addressing poverty and regional development imbalances.
 - 2) That, non-remittance of the said funds has negatively impacted implementation of projects in some constituencies such as Mandera West Constituency which has a balance of Ksh. Ksh.72, 133,983 in the Financial Year 2013/2014.
 - 3) The Sub- Committee established that, the National Treasury affirmed in a letter dated 1st December, 2020 that, the arrears of ksh. 4.973196750 was not remitted to the NGCDF Board due to revenue under performance. (see annex iv)
 - 4) That, in the Financial Year 20111/12:
 - i. One hundred fifty four (154) constituencies received full allocation amounting to
 Kshs 12,383,847,477.
 - ii. Fifty-six (56) constituencies received partial allocation amounting to **Kshs 4,118,352,553** resulting to a balance of **Kshs 487,350,000** (See Annex 1)
 - iii. Two hundred nine (209) constituencies received full conditional grant allocation amounting to Kshs 3,645,557,113.
 - iv. One(1) constituency received partial conditional grant allocation of **Kshs** 17,042,857 leaving a balance of **Kshs** 400,000(See Annex 1)
 - v. Kshs 525,450,000 was disbursed to the Board secretariat.
 - vi. **Kshs 1,746,000,000** was disbursed to constituencies towards previous financial year's arrears.

5) That, in the Financial Year 2013/14:

a. Two hundred thirty (230) constituencies received full allocation amounting to
 Kshs 16,595,516,610

- b. Seventy (70) constituencies received partial allocation amounting to **Kshs** 3,249,883,390 leaving a balance of **Kshs** 2,128,500,000
- c. Kshs 1,088,100,000 was disbursed to the Board secretariat

6) That, in the Financial Year 2014/2015:

- i. One hundred eighty (180) constituencies received full allocation amounting to Kshs 19,381,032,448.
- ii. One hundred ten (110) constituencies received partial allocation amounting to Kshs 9,880,520,802 leaving a balance of Kshs 2,302,946,750.
- iii. Kshs 1,648,500,000 was disbursed to the Board secretariat.

J. 24 1

6.0 COMMITTEE RECOMMENDATIONS

- 24. Arising from its observations the Committee made the following recommendations, THAT:
- 1) The National Treasury should adhere to Section 4 of the NG-CDF Act of 2015 as amended in 2016, by ensuring that the 2.5% of the National Shareable Revenue has been remitted to NG-CDF within the specified Financial Year.
- 2) The National Treasury should provide the Kshs 4,973,196,750 being arrears from financial years of 2011/2012, 2013/2014 and 2014/2015 in the next supplementary budget estimates of Financial Year 2021/2022, to allow for completion of the planned projects in the affected constituencies.

SIGNED	mmmm	DATE 22/	9/4	P/
		,	,	

THE HON. WAFULA WAMUNYINYI, MP

CHAIRPERSON SELECT COMMITTEE ON NATIONAL GOVERNMENT CONSTITUENCIES DEVELOPMENT FUND

era di	
Service of the service of	
	THE NATIONAL ASSEMBLY PAPERS LAID
	DATE: 22 SEP 2021 DAY.
The second second	TABLED BY:
Name of Street or other Persons	CLERK-AT THE-TABLE:

Annex I

AMOUNT OWED TO CONSTITUENCIES FOR THE FINANCIAL YEAR 2011/2012 AS

AT 30TH JUNE 2012 DUE TO ARREARS OF KSHS. 541, 750,000

No.	Constituency	Allocation (Kshs.)	Disbursed (Kshs.)	Balance (Kshs.)
	Aldai	80,082,889.00	77,582,889.00	2,500,000.00
	Amagoro	96,696,940.00	92,716,940.00	3,980,000.00
	Baringo Central	82,613,400.00	80,453,400.00	2,160,000.00
	Bomachoge	93,213,978.00	91,413,978.00	1,800,000.00
	Bomet	93,535,243.00	88,066,823.50	5,468,419.50
	Bonchari	78,382,140.00	74,382,140.00	4,000,000.00
	Bondo	70,928,205.00	68,492,811.00	2,435,394.00
	Budalangi	72,356,264.00	70,456,264.00	1,900,000.00
	Changamwe	67,637,208.00	33,818,604.00	33,818,604.00
	Dagoreti	65,938,351.00	65,338,351.00	600,000.00
	Eldoret South	89,040,940.00	88,793,940.00	247,000.00
	Fafi	71,608,317.00	70,858,317.00	750,000.00
	Garsen	80,775,421.00	74,575,421.00	6,200,000.00
	Gatundu North	69,692,313.00	34,846,156.50	34,846,156.50
	Kanduyi	94,203,688.00	89,913,688.00	4,290,000.00
	Kangema	67,087,213.00	33,543,606.50	33,543,606.50
	Karachuonyo	76,823,917.00	71,250,330.00	5,573,587.00
	Kasarani	68,639,443.00	48,087,049.00	20,552,394.00
	Khwisero	74,541,266.00	72,041,266.00	2,500,000.00
	Kieni	74,003,556.00	37,001,778.00	37,001,778.00
	Kiharu	73,049,931.00	71,046,835.00	2,003,096.00
	Kikuyu	71,836,391.00	35,918,195.50	35,918,195.50
	Kilgoris	93,979,054.00	91,979,054.00	2,000,000.00

Kimilili	100,902,513.00	100,102,513.00	800,000.00
Kipkelion	81,507,927.00	78,507,927.00	3,000,000.00
Kisumu Rural	77,059,331.00	69,959,331.00	7,100,000.00
Kitui South	86,430,641.00	43,215,320.50	43,215,320.50
Konoini	72,788,843.00	70,788,843.00	2,000,000.00
Kuresoi	85,778,931.00	42,889,465.50	42,889,465.50
Laikipia West	86,879,092.00	85,379,092.00	1,500,000.00
Lamu West	67,949,847.00	56,045,341.00	11,904,506.00
Lari	70,542,162.00	67,042,162.00	3,500,000.00
Makueni	99,920,400.00	99,220,400.00	700,000.00
Malindi	99,707,241.00	97,707,241.00	2,000,000.00
Maragua	72,077,637.00	68,127,637.00	3,950,000.00
Masinga	79,800,938.00	79,300,938.00	500,000.00
Mbooni	90,649,526.00	87,649,526.00	3,000,000.00
Mumias	87,433,992.00	86,933,992.00	500,000.00
Mwatate	69,709,977.00	63,529,977.00	6,180,000.00
Mwingi South	86,234,723.00	83,734,723.00	2,500,000.00
Naivasha	95,230,154.00	47,615,077.00	47,615,077.00
Nakuru Town	69,372,029.00	67,872,029.00	1,500,000.00
Ndaragwa	69,978,263.00	65,488,263.00	4,490,000.00
Ndhiwa	79,388,726.00	78,833,726.00	555,000.00
Ndia	67,048,588.00	58,982,344.00	8,066,244.00
Nyakach	76,974,927.00	72,963,042.80	4,011,884.20
Rongo	80,651,504.00		10,013,667.00
Samburu West	92,791,630.00		7,062,029.00
Sigor	90,693,567.00		3,950,000.00
Starehe			900,000.00
Tharaka	76,459,184.00	75,809,184.00	650,000.00
	Kipkelion Kisumu Rural Kitui South Konoini Kuresoi Laikipia West Lamu West Lari Makueni Malindi Maragua Masinga Mbooni Mumias Mwatate Mwingi South Naivasha Nakuru Town Ndaragwa Ndhiwa Ndia Nyakach Rongo Samburu West Sigor Starehe	Kipkelion 81,507,927.00 Kisumu Rural 77,059,331.00 Kitui South 86,430,641.00 Konoini 72,788,843.00 Kuresoi 85,778,931.00 Laikipia West 86,879,092.00 Lamu West 67,949,847.00 Lari 70,542,162.00 Makueni 99,920,400.00 Maragua 72,077,637.00 Masinga 79,800,938.00 Mbooni 90,649,526.00 Mumias 87,433,992.00 Mwatate 69,709,977.00 Mwingi South 86,234,723.00 Naivasha 95,230,154.00 Nakuru Town 69,372,029.00 Ndaragwa 69,978,263.00 Ndhiwa 79,388,726.00 Ndia 67,048,588.00 Nyakach 76,974,927.00 Rongo 80,651,504.00 Samburu West 92,791,630.00 Sigor 90,693,567.00 Starehe 64,814,599.00	Kipkelion 81,507,927.00 78,507,927.00 Kisumu Rural 77,059,331.00 69,959,331.00 Kitui South 86,430,641.00 43,215,320.50 Konoini 72,788,843.00 70,788,843.00 Kuresoi 85,778,931.00 42,889,465.50 Laikipia West 86,879,092.00 85,379,092.00 Lamu West 67,949,847.00 56,045,341.00 Lari 70,542,162.00 67,042,162.00 Makueni 99,920,400.00 99,220,400.00 Maragua 72,077,637.00 68,127,637.00 Maringa 79,800,938.00 79,300,938.00 Mbooni 90,649,526.00 87,649,526.00 Mumias 87,433,992.00 86,933,992.00 Mwatate 69,709,977.00 63,529,977.00 Mwingi South 86,234,723.00 83,734,723.00 Naivasha 95,230,154.00 47,615,077.00 Nakuru Town 69,372,029.00 67,872,029.00 Ndia 69,978,263.00 65,488,263.00 Ndia 67,048,588.00 58,982,344.00

Turkana North	138,953,632.00	133,876,574.20	9,445,000.00 5,077,057.80
Wundanyi	69,370,672.00	66,584,154.00	2,786,518.00
Yatta	82,483,264.00	80,883,264.00	1,600,000.00
Total	4,524,357,065	4,037,007,065	487,350,000
Allocation to			
Secretariat			54,000,000.00
Conditional Grant			
Emgwen	17,442,857.00	17,042,857.00	400,000.00
Grand total			541,750,000.00

Annex II $AMOUNT\ OWED\ TO\ CONSTITUENCIES\ FOR\ THE\ FINANCIAL\ YEAR\ 2013/2014\ AS$ $AT\ 30^{TH}\ JUNE\ 2014\ DUE\ TO\ ARREARS\ OF\ KSHS.2,\ 128,500,000$

No.	Constituency	Allocation (Kshs.)	Disbursed (Kshs.)	Balance (Kshs.)
1.	Ainamoi	69,786,836.00	34,893,418.00	34,893,418.00
2.	Alego Usonga	80,470,583.00	40,235,291.50	40,235,291.50
3.	Baringo North	75,016,762.00	37,530,881.00	37,485,881.00
4.	Changamwe	65,215,095.00	32,607,547.50	32,607,547.50
5.	Cherangany	83,145,328.00	82,145,328.00	1,000,000.00
6.	Daadab	85,601,198.00	80,301,198.00	5,300,000.00
7.	Dagoretti South	64,083,427.00	56,853,427.00	7,230,000.00
8.	Embakasi East	62,401,364.00	24,960,545.60	37,440,818.40
9.	Embakasi South	65,786,834.00	26,314,733.60	39,472,100.40
10.	Embakasi West	61,063,686.00	55,763,686.00	5,300,000.00
11.	Garsen	80,239,023.00	40,119,511.50	40,119,511.50
12.	Gatanga	74,527,652.00	29,811,060.80	44,716,591.20
13.	Gatundu North	68,004,552.00	64,504,552.00	3,500,000.00
14.	Gatundu South	67,569,836.00	47,298,885.00	20,270,951.00
15.	Gem	79,342,996.00	39,671,498.00	39,671,498.00
16.	Gichugu	67,178,399.00	33,589,199.50	33,589,199.50
17.	Igembe South	73,499,422.00	36,749,711.00	36,749,711.00
18.	Kabete	67,355,903.00	47,355,903.00	20,000,000.00
19.	Kajiado East	70,219,170.00	35,109,585.00	35,109,585.00
20.	Kajiado West	77,183,331.00	38,591,665.50	38,591,665.50
21.	Kanduyi	90,327,994.00	88,085,675.00	2,242,319.00
22.	Kangema	64,643,255.00	25,857,302.00	38,785,953.00
23.	Kibra	67,873,541.00	64,873,541.00	3,000,000.00
24.	Kieni	72,730,749.00	36,365,374.50	36,365,374.50

No.	Constituency	Allocation (Kshs.)	Disbursed	Balance (Kshs.)	
		(113131)	(Kshs.)	Datance (IXSIIS.)	
25.	Kiharu	76,179,978.00	46,626,549.20	29,553,428.80	
26.	Kinango	110,038,096.00	100,038,096.00	10,000,000.00	
27.	Kirinyaga Central	66,713,108.00	33,356,554.00	33,356,554.00	
28.	Kisumu East	76,051,617.00	74,051,617.00	2,000,000.00	
29.	Kisumu West	76,304,678.00	74,904,678.00	1,400,000.00	
30.	Kitui South	94,584,769.00	47,292,384.50	47,292,384.50	
31.	Kitutu chache north	77,918,354.00	75,918,354.00	2,000,000.00	
32.	Kitutu Masaba	87,769,627.00	35,107,850.80	52,661,776.20	
33.	Lafey	97,017,837.00	48,508,918.50	48,508,918.50	
34.	Lagdera	77,164,284.00	74,210,653.50	2,953,630.50	
35.	Langata	63,146,101.00	31,573,050.50	31,573,050.50	
36.	Machakos Town	78,776,932.00	39,388,466.00	39,388,466.00	
37.	Magarini	102,288,872.00	40,915,548.80	61,373,323.20	
38.	Makueni	98,571,651.00	97,946,651.00	625,000.00	
39.	Malindi	82,422,859.00	79,329,438.00	3,093,421.00	
40.	Manyatta	69,015,400.00	34,507,700.00	34,507,700.00	
41.	Maragwa	76,261,689.00	30,504,675.60	45,757,013.40	
42.	Mathare	68,489,371.00	27,395,748.40	41,093,622.60	
43.	Mbeere North	73,052,901.00	36,526,450.50	36,526,450.50	
44.	Molo	68,236,748.00	34,118,374.00	34,118,374.00	
45.	Mosop	75,150,991.00	37,575,495.50	37,575,495.50	
46.	Moyale	82,357,489.00	41,187,744.50	41,169,744.50	
47.	Muhoroni	77,191,889.00	30,876,755.60	46,315,133.40	
48.	Mvita	64,976,201.00	32,488,100.50	32,488,100.50	
49.	Mwala	79,309,990.00	39,654,995.00	39,654,995.00	
50.	Mwea	74,941,821.00	37,470,660.50	37,471,160.50	
51.	Mwingi North	91,837,332.00	45,918,666.00	45,918,666.00	
52.	Naivasha	79,714,596.00	39,857,298.00	39,857,298.00	

٠, '

No.	Constituency	Allocation (Kshs.)	Disbursed (Kshs.)	Balance (Kshs.)
53.	Ndia	66,274,384.0	0 33,137,192.00	33,137,192.00
54.	Njoro	79,218,665.0	0 39,609,332.50	39,609,332.50
55.	North Imenti	67,275,272.0	0 26,910,108.80	40,365,163.20
56.	Nyakach	76,741,363.0	0 38,370,681.50	38,370,681.50
57.	Nyali	67,589,409.0	0 27,035,763.60	40,553,645.40
58.	Nyaribari Chache	76,941,155.0	0 38,470,577.50	38,470,577.50
59.	Samburu North	75,681,472.0	0 37,840,736.00	37,840,736.00
60.	Shinyalu	84,102,728.0	75,402,728.00	8,700,000.00
61.	Teso South	82,307,345.0	32,922,938.00	49,384,407.00
62.	Tetu	64,870,950.0	32,435,475.00	32,435,475.00
63.	Turkana North	97,306,777.0	38,922,710.80	58,384,066.20
64.	Turkana South	93,426,132.00	70,647,265.00	22,778,867.00
65.	Uriri	76,761,203.00	71,761,203.00	5,000,000.00
66.	Voi	69,917,064.00	65,211,483.00	4,705,581.00
67.	West Mugirango	82,977,847.00	35,258,046.00	47,719,801.00
68.	Bobasi	88,552,495.00	44,276,247.50	44,276,247.50
69.	Kwanza	81,242,330.00	40,621,165.00	40,621,165.00
70.	Ol-jororok	68,444,682.00	34,208,742.90	34,235,939.10
	TOTAL	5,378,383,390.00	3,249,883,390.00	2,128,500,000.00

AMOUNT OWED TO CONSTITUENCIES FOR THE FINANCIAL YEAR 2014/2015 AS AT 30TH JUNE 2015 DUE TO ARREARS OF KSHS. 2,302,946,750

No.	Constituency	Allocation (Kshs.)	Disbursed (Kshs.)	Balance (Kshs.)
1	Laisamis	106,742,285	104,742,285	2,000,000
2	Ainamoi	99,775,319	87,263,832	12,511,487
3	Alego usonga	115,961,475	57,980,738	57,980,738
4	Balambala	105,934,708	103,933,869	2,000,839
5	Banissa	143,284,792	140,884,792	2,400,000
6	Baringo Central	100,022,188	50,011,094	50,011,094
7	Baringo North	107,698,794	85,187,307	22,511,487
8	Baringo south	101,534,917	50,767,459	50,767,459
9	Bobasi	128,205,784	64,102,892	64,102,892
10	Bomachoge Chache	104,204,529	90,193,042	14,011,487
11	Bonchari	107,474,902	94,963,415	12,511,487
12	Bondo	106,620,021	103,420,021	3,200,000
13	Budalangi	102,244,621	99,624,621	2,620,000
14	Butula	117,998,526	105,487,039	12,511,487
15	Endebess	101,846,313	99,346,313	2,500,000
16	Garissa Township	93,480,753	90,780,753	2,700,000
17	Garsen	115,610,656	57,805,328	57,805,328
18	Gatanga	106,957,779	92,946,292	14,011,487
19	Gem	114,253,151	113,668,088	585,063
20	Homa Bay Town	103,139,640	102,139,640	1,000,000
21	Igembe Central	111,424,946	103,424,946	8,000,000
22	Isiolo South	98,355,609	97,136,486	1,219,123
23	Jomvu	91,199,962	45,599,981	45,599,981
24	Kajiado Central	106,979,912	103,479,912	3,500,000
25	Kajiado West	110,981,202	55,490,601	55,490,601

No.	Constituency	Allocation (Kshs.)	Disbursed (Kshs.)	Balance (Kshs.)
26	Kaloleni	120,901,359	89,401,359	31,500,000
27	Kangema	91,982,659	45,991,330	45,991,330
28	Karachuonyo	115,696,045	113,996,045	1,700,000
29	Kasipul	107,763,163	106,763,163	1,000,000
30	Keiyo South	107,592,002	97,592,002	10,000,000
31	Kiambu Town	93,734,828	89,734,828	4,000,000
32	Kibra	96,876,627	48,438,674	48,437,954
33	Kibwezi West	130,062,705	117,551,218	12,511,487
34	Kigumo	101,614,978	97,614,978	4,000,000
35	Kiharu	109,461,096	96,949,609	12,511,487
36	Kirinyaga Central	95,118,540	47,559,270	47,559,270
37	Kisumu Central	89,699,706	87,199,706	2,500,000
38	Kisumu East	109,266,625	96,755,138	12,511,487
39	Kisumu West	109,650,020	54,825,010	54,825,010
40	Kitui South	137,344,836	68,672,418	68,672,418
41	Kitutu Chache North	112,094,781	109,094,781	3,000,000
42	Konoin	110,932,946	55,466,473	55,466,473
43	Kuresoi South	107,136,238	97,136,238	10,000,000
44	Kuria East	104,626,645	102,626,645	2,000,000
45	Kuria West	125,735,678	103,224,191	22,511,487
46	Lafey	141,030,998	70,515,499	70,515,499
47	Lamu East	85,230,425	83,230,425	2,000,000
48	Limuru	102,759,987	90,248,500	12,511,487
49	Loima	131,345,010	117,833,523	13,511,487
50	Luanda	99,184,197	89,184,197	10,000,000
51	Lugari	121,742,485	120,192,485	1,550,000
52	Lunga Lunga	137,602,963	136,602,963 1,000,000	
53	Machakos Town	113,395,549	100,884,062	12,511,487
54	Makueni	143,385,068	138,887,282	4,497,786

٠,٠

No.	Constituency	Allocation (Kshs.)	Disbursed (Kshs.)	Balance (Kshs.)
55	Mandera East	123,887,894	111,376,407	12,511,487
56	Mandera South	182,930,270	181,930,270	1,000,000
57	Mandera West	144,267,965	72,133,983	72,133,983
58	Manyatta	98,606,572	86,095,085	12,511,487
59	Maragua	109,584,890	54,792,445	54,792,445
60	Marakwet west	111,401,725	55,700,863	55,700,863
61	Masinga	117,128,054	116,528,054	600,000
62	Mathare	97,809,625	95,609,625	2,200,000
63	Mathioya	93,689,444	91,189,444	2,500,000
64	Mbita	103,593,893	68,796,947	34,796,947
65	Mbooni	126,065,670	108,054,183	18,011,487
66	Mogotio	94,891,553	94,391,553	500,000
67	Molo	97,426,895	48,713,448	48,713,448
68	Mosop	107,902,154	97,902,154	10,000,000
69	Moyale	118,820,931	106,309,444	12,511,487
70	Msambweni	114,822,943	110,074,179	4,748,764
71	Mumias East	105,077,562	89,077,562	16,000,000
72	Mvita	92,487,081	46,243,540	46,243,541
73	Mwatate	98,536,236	88,536,236	10,000,000
74	Mwea	107,585,256	53,792,628	53,792,628
75	Mwingi Central	122,597,369	61,298,685	61,298,685
76	Mwingi North	133,182,398	66,591,199	66,591,199
77	Naivasha	114,816,135	86,804,648	28,011,487
78	Nambale	107,844,002	101,416,872	6,427,130
79	Narok West	110,248,624	108,348,624	1,900,000
80	Navakholo	113,974,829	102,774,829	11,200,000
81	Ndia	94,453,861	47,226,931	47,226,931
82	Nyali	96,446,159	48,223,080	48,223,080
83	Nyaribari Chache	110,614,299	55,307,150	55,307,150

, ,

No.	Constituency	Allocation (Kshs.)	Disbursed (Kshs.)	Balance (Kshs.)
84	Ol Kalou	104,586,548	52,293,274	52,293,274
85	Othaya	93,969,589	90,769,589	3,200,000
86	Rangwe	103,978,163	103,326,699	651,464
87	Roysambu	93,192,688	46,596,344	46,596,344
88	Ruaraka	96,478,805	52,239,403	44,239,403
89	Sabatia	95,976,968	95,776,968	200,000
90	Saku	95,198,754	82,687,267	12,511,487
91	Shinyalu	121,464,271	105,312,785	16,151,487
92	Sotik	120,682,729	119,682,729	1,000,000
93	Starehe	88,826,231	84,326,231	4,500,000
94	Suba	107,113,665	106,281,665	832,000
95	Suna East	106,409,274	103,459,274	2,950,000
96	Teso North	112,868,928	102,868,928	10,000,000
97	Teso South	118,744,218	113,716,218	5,028,000
98	Tetu	92,327,623	46,163,812	46,163,812
99	Tigania West	98,707,396	79,610,589	19,096,807
100	Tongaren	121,526,910	118,526,910	3,000,000
101	Turbo	111,261,514	101,261,514	10,000,000
102	Turkana Central	129,090,909	120,590,909	8,500,000
103	Turkana North	141,468,751	128,957,264	12,511,487
04	Turkana West	169,895,727	152,884,240	17,011,487
05	Vihiga	95,638,949	93,739,420	1,899,529
06	Voi	99,972,618	86,972,618	13,000,000
07	Wajir South	127,988,112	120,488,112	7,500,000
08	West Mugirango	119,760,046	59,880,023	59,880,023
09	Westlands	92,531,090	82,531,090	10,000,000
10	Yatta	118,211,844	99,784,116	18,427,728
	TOTAL	12,183,467,552	9,880,520,802	2,302,946,750

;

REPUBLIC OF KENYA





THE NATIONAL TREASURY AND PLANNING STATE DEPARTMENT FOR PLANNING

her cor

Telegrams "PLANNING" Nairobi

Fax No: 2218475 Telephone: 2252299

E-mail: psplanning.statistics@gmail.com

When replying please quote

Treasury Building P.O. Box 30005-00100 NAIROBI

Date 18th December, 2020

Ref. No. TNTP/SDP/3/41(50)

Mr. Yusuf Mbuno Chief Executive Officer NG-CDF Board P. O. Box 46682-00100 NAIROBI

Dear

23/2/20

REQUEST FOR FUNDS TO SETTLE NATIONAL GOVERNMENT CONSTITUENCIES DEVELOPMENT FUND (NG-CDF) ARREARS FOR PREVIOUS FINANCIAL YEARS

Reference is made to the your letter Ref No NGCDFB/CEO/SDP/VOL.2 (06) dated a $17^{\rm th}$ July, 2020 above subject matter.

The State Department for Planning received your request for funds amounting to **Kshs.18,691,550,000.00** to settle NGCDF arrears for previous financial years and forwarded the same to the National Treasury to be considered for allocation in the FY 2020/21 Supplementary I estimates.

Attached herewith is the self explanatory response from the National Treasury for your information and necessary action.

Yours

Saitoti Torome, CBS PRINCIPAL SECRETARY NATIONAL GOVERNMENT CONSTITUENCIES

DEVELOPMENT FUND BOARD

1 3 JAN 2021

P. O. Box 46682-00100, NAIROBI


Encl.


Cc.

Michael Sialai, EBS

Clerk to the National Assembly









12 MIN TO 525

P. O. BOX 30005 - COLED, NAIROBI

REPUBLIC OF KENYA

THE NATIONAL TREASURY AND PLANNING

गः।सन्।

Telegraphic Address: 22921

FINANCE-NAIROBI Fax No.: 310833

Telephone: 2252299

THE NATIONAL TREASURY
P.O. Box 30007-00100
NAIROBI
KENYA

When replying please quote

Ref: DV/ES 1072/20/01/A (20)

Date: 1st December, 2020

Mr. Saitoti Torome, CBS
Principal Secretary
State Department for Planning
P.O. Box 30005-00100
NAIROBI

MAINO

Dear



SENIOR CHIEF FINANCE OFFIGER
THE NATIONAL TREASURY & PLANNING
STATE DEPARTMENT FOR PLANNING
BY DEC ZUZU
P O. BOX 30005 - 00100, MAIROBI

REQUEST FOR CONSTITUENCIES FINANCIAL YEARS

FUNDS TO SETTLE NATIONAL GOVERNMENT DEVELOPMENT FUND ARREARS FOR PREVIOUS

Reference is made to your Letter Ref: No. TNTP/SDP/3/41(51) dated 6th November, 2020 on the above subject matter.

The National Treasury has reviewed your request for additional funding of Kshs.18,691,550,000 to cater for arrears of previous years. We note that the arrears were occasioned by lack of exchequer due to revenue underperformance. Kindly note in accordance to Section 45 of PFMA 2012 an appropriated expenditure lapses at the closure of the financial year. Consequently, the amount being requested is not available unless the same is introduced through the FY 2020/21 Supplementary Estimates. However, the FY 2020/21 Budget Estimates has been formulated under tight fiscal framework with limited scope for additional funding coupled with the effects of Covid-19 pandemic on the economy. In this regard, the National Treasury is in the process of budget rationalization to try and ease out expenditure pressure on the exchequer.

In view of the foregoing, the National Treasury is not in a position to provide additional funding at the moment.

Yours

JULIUS MUIA, PHD, CBS

PRINCIPAL SECRETARY/NATIONAL TREASURY

MINUTES OF THE 55^{TH} SITTING OF THE SELECT COMMITTEE ON NATIONAL GOVERNMENT CONSTITUENCIES DEVELOPMENT FUND HELD ON TUESDAY 7^{TH} SEPTEMBER 2021 AT 10.00 AM IN COMMITTEE ROOM 4^{TH} FLOOR CONTINENTAL HOUSE, PARLIAMENT BUILDINGS.

- 1. Hon. Wafula Wamunyinyi, MP Chairperson- Virtually
- 2. Hon. Omar Maalim, MP Vice Chairperson- chairing
- 3. Hon. Josphat Gichunge Kabeabea, MP
- 4. Hon. Sharif Athman, MP Virtually
- 5. Hon. Benjamin Gathiru Mwangi, MP- Virtually
- 6. Hon. Kasim Tandaza Sawa, MP- Virtually
- 7. Hon. Cornelly Serem, MP-Virtually
- 8. Hon. Fred Kapondi Chesebe, MP- Virtually
- 9. Hon. Richard Tongi, MP-Virtually
- 10. Hon. Mwalyo Joshua, MP-Virtually

ABSENT WITH APOLOGIES

- 1. Hon. Joseph Oyula, MP
- 2. Hon. John Lodepe Nakara, MP
- 3. Hon. Ferdinand Wanyonyi, MP
- 4. Hon. Janet Jepkemboi Sitienei, MP
- 5. Hon. Moses K. Lessonet, MP
- 6. Hon. George Kariuki Macharia, MP
- 7. Hon. Onesmus Ngunjiri, MP
- 8. Hon. Sophia Abdi Noor, MP
- 9. Hon. Fred Ouda, MP

SECRETARIAT

1. Mr. Hassan A. Arale

- Clerk Assistant II

2. Mr. Joshua Lenambeti

- Serjeant at Arms

3. Mr. John Mungai

- Audio Officer

AGENDA

- 1. Preliminaries
- 2. Consideration of the report on the disbursement of arrears owed to the National Government constituencies Development Fund Board by the National Treasury.
- 3. Adjournment.

MIN. NA/DCS/NG-CDF /2021/0195: PRELIMINARIES

The Chairperson called the meeting to order at 10.34 am and said the prayers.

MIN. NA/DCS/NG-CDF /2021/0196: CONFIRMATION OF MINUTES

- 1. The Minutes of the 51st sitting were confirmed as true records of the deliberations having been proposed by Hon. Joshua Mwalyo, MP and seconded by Hon. Benjamin Gathiru Mwangi, MP
- 2. The Minutes of the 52nd sitting were confirmed as true records of the deliberations having been proposed by Hon. Benjamin Gathiru Mwangi, MP and seconded by Hon. Joshua Mwalyo, MP
- 3. The Minutes of the 53rd sitting were confirmed as true records of the deliberations having been proposed by Hon. Cornelly Serem, MP and seconded by Hon. Benjamin Gathiru Mwangi, MP
- 4. The Minutes of the 54th sitting were confirmed as true records of the deliberations having been proposed by Hon., Cornelly Serem MP and seconded by Hon. Joshua Mwalyo, MP

MIN. NA/DCS/NG-CDF /2021/0197: CONFIRMATION OF THE REPORT ON DISBURSEMENT OF ARREARS OWED TO THE NATIONAL GOVERNMENT CONSTITUENCIES DEVELOPMENT FUND BOARD BY THE NATIONAL TREASURY.

The report on disbursement of arrears owed to the National Government constituencies Development Fund board by the National Treasury was considered and adopted after it was proposed and seconded as the true deliberations of the Committee by Hon. Joshua Mwalyo, M.P and Hon. Benjamin Gathiru Mwangi M.P respectively with the following observations and recommendations.

COMMITTEE OBSERVATIONS:

- 1) It was noted that the National Treasury did not adhere to Section 4 of the NG-CDF Act of 2015 as amended in 2016, that states a minimum of 2.5% of the National Government share of annual revenue shall be allocated to the NG-CDF, as divided by the annual Division of Revenue Act enacted pursuant to Article 218, with an objective of addressing poverty and regional development imbalances.
- 2) That, non-remittance of the said funds has negatively impacted implementation of projects in some constituencies such as Mandera West Constituency which has a balance of Ksh. Ksh.72, 133,983 in the Financial Year 2013/2014.
- 3) That the analysis of Financial Year 20111/12 is as follows:

- b. Fifty-six (56) constituencies received partial allocation amounting to Kshs 4,118,352,553 resulting to a balance of Kshs 487,350,000 (See Annex 1)
- c. Two hundred nine (209) constituencies received full conditional grant allocation amounting to Kshs 3,645,557,113.
- d. One(1) constituency received partial conditional grant allocation of Kshs 17,042,857 leaving a balance of Kshs 400,000(See Annex 1)
- e. Kshs 525,450,000 was disbursed to the Board secretariat.
- f. Kshs 1,746,000,000 was disbursed to constituencies towards previous financial year's arrears.
- 4) Analysis of Financial Year 2013/14 is as follow:
 - a. Two hundred thirty (230) constituencies received full allocation amounting to Kshs 16,595,516,610
 - b. Seventy (70) constituencies received partial allocation amounting to Kshs 3,249,883,390 leaving a balance of Kshs 2,128,500,000
 - c. Kshs 1,088,100,000 was disbursed to the Board secretariat
- 5) Analysis of Financial Year 2014/2015 is as follows:
 - One hundred eighty (180) constituencies received full allocation amounting to Kshs 19,381,032,448.
 - One hundred ten (110) constituencies received partial allocation amounting to Kshs 9,880,520,802 leaving a balance of Kshs 2,302,946,750.
 - o Kshs 1,648,500,000 was disbursed to the Board secretariat.

COMMITTEE RECOMMENDATIONS

Arising from its Observations the Committee made the following recommendations:

- 1) The National Treasury should adhere to Section 4 of the NG-CDF Act of 2015 as amended in 2016, by ensuring that the 2.5% of the National Shareable Revenue has been remitted to NG-CDF within the specified Financial Year.
- 2) The National Treasury should provide the Kshs 4,973,196,750 in the next supplementary budget estimates of Financial Year 2021/2022, to allow for completion of the planned projects in the affected constituencies.

MIN. NA/DCS/NG-CDF /2021/0198: ADJOURNMENT

There being no any other business the meeting was adjourned, and the dates and time for the next
meeting shall be communicated in due course.
Signature
HON.WAFULA WAMUNYINYI, M.P.
Date. (CHAIRPERSON)
· ·



TWELFTH PARLIAMENT -FIFTH SESSION - 2021

THE NATIONAL ASSEMBLY

SELECT COMMITTEE ON NG-CDF

REPORT: Refort on the disbussement & queas owed to the NGCOF Board tresy

DATE 7/9/2021

VENUE LITE PLOS Continental house

NAME

	DATE. T. TIELLE VENUE. L. V.	1 140V COMMINENTED "
	NAME	Signature
1.	Hon. Wafula Wamunyinyi, M.P. Chairperson	mmmm
2.	Hon. Omar Mohamed Maalim Hassan, M.PVice Chairperson	Contin
3.	Hon. Fred Kapondi Chesebe, M.P.	3
4.	Hon. Moses Lessonet, M.P.	
5.	Hon. Richard Nyagaka Tongi, M.P.	/ Com S.
o	Hon. Sharif Athman Ali, M.P.	
7.	Hon. Sophia Abdi Noor, M.P.	
8.	Hon. Ferdinand Wanyonyi, M.P.	
9.	Hon. John Lodepe Nakara, M.P.	
10.	Hon. Cornelly Serem, MP	
<u>().</u>	Hon. Onesmas Kimani Ngunjiri, MP	
12.	Hon. Benjamin Gathiru Mwangi, M.P.	
13.	Hon. Janet Jepkemboi Sitienei, M.P.	Oh .
14.	Hon. Fred Ouda, M.P.	
15.	Hon. Joshua Mwalyo, M.P.	John,
16.	Hon. Kassim Sawa Tandaza, M.P.	V
17.	Hon. George Kariuki Macharia, M.P.	
18.	Hon. Josphat Gichunge Mwirabua Kabeabea, M.P.	Jan
19.	Hon. Joseph Oyula, M.P.	Collie

